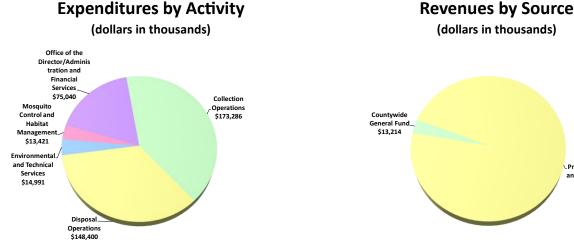
Solid Waste Management

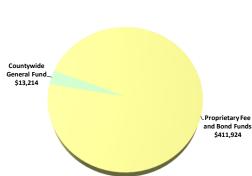
The Department of Solid Waste Management (DSWM) collects garbage and trash in the Waste Collection Service Area (WCSA), performs a series of waste disposal tasks countywide, provides mosquito control services and enforces County ordinances as appropriate countywide.

As part of the Neighborhood and Infrastructure strategic area, DSWM provides a variety of services for residents, including garbage and trash collection and curbside collection of recyclable materials. In addition, DSWM operates 13 Trash and Recycling Centers (TRCs) in the WCSA and provides waste transfer and disposal services countywide to municipalities and private haulers. DSWM is also responsible for the operation and management of three regional transfer stations and associated fleet, and two operating landfills. Other services provided include residential and commercial code enforcement, litter clean-up, maintenance of two County-owned closed landfills, illegal dumping enforcement and removal and storm debris removal. Additionally, DSWM has countywide responsibility for the regulation of private waste collection, transportation of waste and recycling activities. DSWM has two Home Chemical collection locations where residents can safely dispose of their household hazardous wastes. The Home Chemical team routinely provides mobile events throughout the County to offer more convenient services to residents. DSWM also provides a full range of mosquito control activities including education and outreach, abatement (larviciding and adulticiding programs), mosquito population surveillance and enforcement throughout Miami-Dade County.

In fulfilling its purpose, DSWM provides disposal services to municipalities, private haulers, and the general public. Landscape businesses also obtain permits from DSWM for use of the TRCs. The Department coordinates with federal and state regulators, other County departments and municipalities for the implementation of disposal site mitigation. DSWM also works with community stakeholders, such as homeowners' associations, municipal partners, and civic organizations, to maximize customer satisfaction as well as the Department of Health on mosquito control issues that impact public health and welfare.

FY 2024-25 Adopted Operating Budget





(dollars in thousands)

TABLE OF ORGANIZATION

OFFICE OF THE DIRECTOR Formulates departmental policy, implements County policy and provides overall direction and coordination of departmental operations and management FY 23-24 FY 24-25 **COLLECTION OPERATIONS** Provides residential and commercial garbage and trash collection; operates the neighborhood Trash and Recycling Centers; and provides bulky waste pick-ups and illegal dumping removal FY 24-25 FY 23-24 605 607 **DISPOSAL OPERATIONS** Disposes of all waste that enters the system and maintains disposal capacity; manages three regional transfer stations, the North and South Dade Landfills and the Resources Recovery ashfill; enforces solid waste regulations FY 23-24 FY 24-25 301 301 **ENVIRONMENTAL AND TECHNICAL SERVICES** Maintains capital waste management infrastructure, oversees landfill environmental compliance and administers fleet maintenance and resource recovery activities FY 23-24 FY 24-25 45 ADMINISTRATION AND FINANCIAL SERVICES Implements departmental policy and provides overall direction on personnel, finance, budget, intergovernmental affairs, planning, procurement, information systems, scale-house, business development and contracts, labor relations and training, media relations, outreach and customer service department-wide; administers the curbside recycling program FY 23-24 FY 24-25

The FY 2024-25 total number of full-time equivalent positions is 1,173.25

suspected cases of mosquito borne diseases within the County

FY 23-24

MOSQUITO CONTROL AND HABITAT MANAGEMENT

Provides the full range of Mosquito Control activities countywide, including public outreach activities, mosquito population surveillance and inspection and institution of industry standard protocol abatement measures in response to referrals from the Department of Health of

FY 24-25

DIVISION: OFFICE OF THE DIRECTOR/ADMINISTRATION AND FINANCIAL SERVICES

Formulates departmental policy and provides overall direction and coordination of departmental operations and management; implements departmental policy and provides overall direction on personnel, finance, budget, scale-house operations, business development and contracts, intergovernmental affairs, planning, procurement, fleet management, information systems, media relations, outreach and customer service department-wide; and administers the curbside recycling program.

- Administers and provides fiscal and budgetary support to departmental operations including purchasing, reporting, accounts
 payable/receivable and grant monitoring
- Coordinates BCC agenda items
- Coordinates information technology shared services for the Department

DIVISION COMMENTS

- The FY 2024-25 Adopted Budget includes the transfer in of two positions from the Garbage Division to support Financial Services
- The FY 2024-25 Adopted Budget includes the transfer in of one position from the Mosquito Control Division to better align with the duties of the position
- The FY 2024-25 Adopted Budget also includes the transfer out of one position from Administration to Environmental and Technical Services to support resiliency and sustainability efforts
- In FY 2024-25, the Department will continue to receive payments from other County departments including parking revenues
 from the Hickman Garage (\$274,000), rent from Juvenile Services \$635,000), and rent from Parks, Recreation and Open
 Spaces (\$967,000) for use of the Hickman Building; also included in the FY 2024-25 Adopted Budget are payments to the
 Communications Department to provide website maintenance and updates (\$1.074 million), the Office of the Inspector
 General for expenses associated with audits and reviews (\$40,000) and Internal Compliance for review services (\$146,000)



The FY 2024-25 Adopted Budget includes funding for residential curbside recycling and processing, providing more than 350,000 households within the WCSA and nine municipalities with service every other week (\$24.180 million)

 The FY 2024-25 Adopted Budget includes a reimbursement to the Human Resources Department for fifty percent of a Personnel Specialist 2 position to assist with expediting a high volume of compensation position reviews (\$65,000)

DIVISION: COLLECTION OPERATIONS

The Collection Operations Division provides residential and commercial garbage and trash collection, operates neighborhood Trash and Recycling Centers and provides bulky waste pick-ups and illegal dumping removal.

Strategic Plan Objectives NI1-1: Promote livable and heautiful neighborhoods

NI1-1: Promote livable and beautiful neighborhoods									
Departmental	Performance	Measure	Good	FY 21-22	FY 22-23	FY 23-24	FY 23-24	FY 24-25	
Objectives	Measures	Туре	Direction	Actual	Actual	Budget	Projection	Target	
Improve programs that promote neighborhood, rights-of-way aesthetics, and environmental conditions	Percentage of enforcement related complaints responded to within two business days	EF	↑	97%	100%	95%	95%	95%	
Provide timely and	Total residential enforcement actions (in thousands)	IN	↑	29	37	37	40	40	
satisfactory resolution to customer needs, request, and inquiries	Average bulky waste response time in calendar days (by appointment)	EF	\	7	13	10	10	10	
	Average illegal dumping pick-up response time (in calendar days)*	EF	\	8	5	4	4	5	
Provide quality residential garbage, trash and recycling collection services	Bulky waste complaints per 1,000 regular bulky waste orders created**	ОС	\	71	122	73	103	122	

^{*} FY 2021-22 Actual was higher due to difficulties in hiring qualified personnel

^{**}FY 2022-23 Actual and FY 2023-24 Actual reflect high level of vacancies due to hiring challenges; the FY 2024-25 Target continues this trend

Strategic Plan Objecti	ves										
• TM3-1: Hard	TM3-1: Harden and maintain roadway infrastructure										
Departmental	Performance	Measure	Good	FY 21-22	FY 22-23	FY 23-24	FY 23-24	FY 24-25			
Objectives	Measures	Type	Direction	Actual	Actual	Budget	Projection	Target			
	Bulky waste trash										
Provide safe,	tons collected (in	IN	\leftrightarrow	141	132	135	120	123			
attractive, and	thousands)										
structurally sound	Garbage tons										
right-of-ways and	collected (in	IN	\leftrightarrow	580	578	584	582	593			
infrastructure for	thousands)										
both general and	Trash and Recycling										
special populations	Centers: tons	IN	\leftrightarrow	176	179	180	191	195			
	collected (in	IIN	\ \ \ \ \ \ \ \ \ \ \ \ \ \ \ \ \ \ \ 	1/0	1/9	100	191	193			
	thousands)										

DIVISION COMMENTS

• The FY 2024-25 Adopted Budget includes the transfers out of two positions from the Garbage Division to Administration to support financial services



The annual household residential curbside collection rate will increase by \$150 from \$547 to \$697 for FY 2024-25; this fee increase will allow the Department to maintain current service levels including two weekly residential curbside garbage pickups, biweekly residential recycling pick-up, two 25 cubic yard annual bulky waste pickups per household and unlimited use of the 13 Trash and Recycling Centers

 In FY 2024-25, the Department will continue to utilize the Bulky Appointment System which allows residents to select the day bulky trash is collected; this service enhancement will allow the Department to continue streamlining its bulky trash collection and improve response time



In FY 2024-25, the Department will continue to provide trash collection services (\$59.861 million), including the UMSA litter program along corridors and at hotspots (\$1.579 million)



In FY 2024-25, the Department will continue to provide curbside garbage collection services (\$108.295 million) including commercial garbage collection by contract (\$3.041 million)



In FY 2024-25, the Department will continue to pay the Greater Miami Service Corps for litter pickup, cart repairs and other special projects (\$184,000)

• The FY 2024-25 Adopted Budget continues to fund three Disposal Technicians within the Animal Services Department (\$244,000)

DIVISION: DISPOSAL OPERATIONS

The Disposal Operations Division is responsible for disposal of all waste that enters the system and maintaining disposal capacity; managing three regional transfer stations, the North and South Dade Landfills and the Resource Recovery ashfill; and permitting and enforcing solid waste regulations.

Strategic Plan Objecti	Strategic Plan Objectives										
NI2-3: Provide sustainable solid waste collection and disposal capacity											
Departmental	Performance	Measure	Good	FY 21-22	FY 22-23	FY 23-24	FY 23-24	FY 24-25			
Objectives	Measures	Туре	Direction	Actual	Actual	Budget	Projection	Target			
Ensure ongoing availability and	Disposal tons accepted at full fee (in thousands)	IN	\leftrightarrow	1,935	2,019	2,043	2,019	2,060			
capacity that meets demand at transfer and disposal	Total (revenue) tons transferred in (in thousands)	IN	\leftrightarrow	702	782	742	782	797			
facilities	Disposal System Level of Service (In Years)*	IN	\leftrightarrow	10	12	5	5	5			

^{*} Fluctuations in disposal capacity can happen from year to year depending on several variables that include utilization of outside disposal contracts and efficiency of managing capacity within the County's waste disposal system

DIVISION COMMENTS



The FY 2024-25 Adopted Budget includes measures to preserve the remaining capacity of the county's landfills; approximately 320,000 tons of solid waste previously disposed in the county's landfills will be disposed in privately owned disposal facilities (\$23 million)

• The FY 2024-25 Adopted Budget includes an increase pursuant to the Consumer Price Index (CPI) applied to disposal fees, consistent with contracts and interlocal agreements



The FY 2024-25 Adopted Budget includes the transportation and disposal of waste through roll off operations (\$7.177 million) at the Trash and Recycling Centers

• In FY 2024-25, the Department will continue to partner with the Greater Miami Service Corp to perform debris collection from right-of-ways through the daily performance and management of the Community Enhancement Program (\$277,000)

DIVISION: ENVIRONMENTAL AND TECHNICAL SERVICES

The Environmental and Technical Services Division is responsible for maintaining capital waste management infrastructure, overseeing facilities maintenance, and environmental compliance.

NI2-3: Prov	ide sustainable solid wa	ste collection	and disposal	capacity				
Departmental	Performance	Measure	Good	FY 21-22	FY 22-23	FY 23-24	FY 23-24	FY 24-25
Objectives	Measures	Туре	Direction	Actual	Actual	Budget	Projection	Target
Ensure ongoing compliance with local, state, and federal regulations	Percentage of Florida Department of Environmental Protection reporting deadlines met	EF	1	100%	100%	100%	100%	100%
	Compliance inspections performed*	ОР	\leftrightarrow	188	132	120	120	120
Provide safe, attractive, and structurally sound right-of-ways and infrastructure for both general and special populations	Household hazardous waste collected per patron serviced (in pounds)	EF	↑	97	97	97	94	94
Provide quality residential garbage, trash and recycling collection services	Patrons served by Home Chemical Collection program	ОР	\leftrightarrow	8,540	8,132	8,500	8,100	8,100

^{*} FY 2022-23 Actual moving forward reflects a revised allocation of resources used towards this function

DIVISION COMMENTS

- The FY 2024-25 Adopted Budget includes the transfer in of one position from Administration to Environmental and Technical Services to support resiliency and sustainability efforts
- In FY 2024-25, the Department is budgeting the Utility Service Fee (USF) at \$22 million, which reflects the two percent average
 retail Water and Sewer customer's bill; this restricted fee will be used to fund landfill remediation and other USF eligible
 projects; although a revision is not required at this time, DSWM may propose an increase to the USF in future years to
 accommodate additional requirements to the waste disposal system



In FY 2024-25, the Department will continue environmental and technical service operations that include facilities maintenance (\$6.352 million) and environmental services (\$4.293 million)



In FY 2023-24, the Department continued the operation of two Home Chemical Collection Centers (\$1.008 million)



DSWM has been directed to discontinue operations at the Resources Recovery Facility and move forward with its final closure due to irreparable damage resulting from a fire at the facility that occurred on February 12, 2023; discussions are underway with insurance providers to arrive at an actual cash value and replacement value of the damaged facility that would assist with the construction of a new Waste to Energy plant



In FY 2024-25, the Department will provide funding for Environmental Protection and Education grant programs administered by the Office of Management and Budget's Grants Coordination Division (\$100,000)

DIVISION: MOSQUITO CONTROL AND HABITAT MANAGEMENT

The Mosquito Control and Habitat Management Division performs a full range of mosquito control activities countywide including public outreach, mosquito population surveillance and inspection and institution of industry protocol abatement measures in response to referrals from the Department of Health of suspected cases of mosquito borne diseases within the county.

Strategic Plan Object	Strategic Plan Objectives									
NI1-4: Protect the community from public nuisances and events that threaten public health										
Departmental	Performance	Measure	Good	FY 21-22	FY 22-23	FY 23-24	FY 23-24	FY 24-25		
Objectives	Measures	Туре	Direction	Actual	Actual	Budget	Projection	Target		
Provide timely and	Percentage of									
satisfactory	Mosquito Nuisance									
resolution to	Complaints	EF	^	100%	100%	97%	97%	97%		
customer needs,	receiving a	EF	1	100%	100%	9/%	97%	97%		
requests and	response within 48									
inquiries	hours									

DIVISION COMMENTS

• The FY 2024-25 Adopted Budget includes the transfer out of one position to Financial Services to better align with the duties of the position



In FY 2024-25, DSWM will continue a proactive Mosquito Control program in areas previously impacted by the Zika virus and other areas where residents and visitors are known to congregate (\$6.913 million)



The FY 2024-25 Adopted Budget includes a robust public information campaign to inform residents of Miami-Dade County on effective measures that prevent mosquito breeding on their properties and in their communities (\$510,000)



The FY 2024-25 Adopted Budget includes a reimbursement for mosquito spraying from the Seaport, Homestead Air Reserve Base and the Water and Sewer Department (\$42,000) as well as a reimbursement from the Department of Transportation and Public Works Road and Bridge Division (\$165,000) for treating drains

The FY 2024-25 Adopted Budget does not include funding for contracted crews in case of an outbreak; as with other natural
events, if an outbreak occurs, resources required will be funded by General Fund reserves

CAPITAL BUDGET HIGHLIGHTS AND OPERATIONAL IMPACTS



Solid Waste's FY 2024-25 Adopted Budget and Multi-Year Capital Plan includes construction of a new Home Chemical Collection (HC2) Center that will give area residents an option of disposing household chemicals in a sustainable manner; the new HC2 will be located at the 58th Street Facility (total program cost \$4.755 million; \$2.884 million in FY 2024-25; capital program #507960)



The FY 2024-25 Adopted Budget and Multi-Year Capital Plan includes funding for the demolition and ground restoration of the Waste to Energy Facility that is no longer operational; the project is funded with Waste Disposal Operating Funds (total program cost \$21.01 million; \$17 million in FY 2024-25; capital program #508640)



Also included in the Department's FY 2024-25 Adopted Budget and Multi-Year Capital Plan is the purchase of 175 acres west of SW 97 Avenue for future expansion, improvements or as a buffer to the South Dade Landfill (total program cost \$5.008 million; capital program #609120)



The FY 2024-25 Adopted Budget and Multi-Year Capital Plan continues the closure of the Munisport Landfill funded with Solid Waste Revenue Bonds (total program cost \$36.119 million; \$1.085 million in FY 2024-25; capital program #5010690) and Virginia Key Closure (total program cost \$46 million; \$18.745 million in FY 2024-25; capital program #606610); these projects have no operating impact to the Department as these capital costs are related to remediating the landfill sites



The FY 2024-25 Adopted Budget and Multi-Year Capital Plan includes continued funding for the construction of a 22,000 square foot LEED Silver certified Mosquito Control and Habitat Management building located at the 58th Street Facility; the new facility will house the Mosquito Control and Habitat Management operations and a biohazard and chemical waste storage facility; the capital program will also provide for improved drainage to address on-going flooding in the area and environmental remediation as needed; the capital program is funded through the Countywide Infrastructure Investment Program (CIIP) (total program cost \$7.57 million; \$285,000 in FY 2024-25; capital program #2000001394)



The Department's FY 2024-25 Adopted Budget and Multi-Year Capital Plan also includes the land purchase, continued design, and construction of a new Waste Facility Complex at the South Dade Landfill site; the capital program is funded with Future Solid Waste Disposal Notes/Bonds (\$106.450 million) and Waste Disposal Operating Funds (\$3.428 million) (total program cost \$109.878 million; \$1.015 million in FY 2024-25; capital program #2000000353) and the future replacement of the Northeast Transfer Station funded with Future Solid Waste Disposal Notes/Bonds (\$39.880 million) and Waste Disposal Operating Funds (\$5.045 million) (total program cost \$44.925 million; capital program #2000001050)



The Department's FY 2024-25 Adopted Budget and Multi-Year Capital Plan includes the purchase of 81 vehicles (\$20.296 million) for the replacement of its aging fleet funded with lease purchase financing (\$19.540 million for heavy fleet, \$516,000 for light fleet, and \$240,000 for Mosquito Control); the fleet replacement plan will provide operational savings to the Department in the long-term as it will reduce maintenance costs, fuel consumption and overtime as a result of addressing equipment failure; the County's fleet replacement plan is included under Non-Departmental capital program #2000000511)

SELECTED ITEM HIGHLIGHTS AND DETAILS

	(dollars in thousands)								
Line-Item Highlights	Actual	Actual	Budget	Projection	Adopted				
	FY 21-22	FY 22-23	FY 23-24	FY 23-24	FY 24-25				
Advertising	1,265	1,447	1,895	1,482	1,517				
Fuel	11,642	11,072	12,729	12,259	12,952				
Overtime	11,930	12,545	8,941	12,524	10,822				
Rent	1,607	525	1,737	1,737	1,725				
Security Services	1,494	1,627	1,903	2,031	2,223				
Temporary Services	0	15	0	0	0				
Travel and Registration	103	91	315	306	342				
Utilities	101,132	71,330	114,788	72,732	77,086				

Adopted

Fee Adjustments	Current Fee FY 23-24	Adopted Fee FY 24-25	Dollar Impact FY 24-25
Disposal Contract Tipping Fee Rate per Ton	\$71.53	\$74.40	\$5,795,000
Transfer Fee Rate Per Ton	\$15.65	\$16.28	\$492,000
Waste Collection Fees	\$547	\$697	\$49,500,000

OPERATING FINANCIAL SUMMARY

Adalla or to the consent A	Actual	Actual	Budget	Adopted
(dollars in thousands)	FY 21-22	FY 22-23	FY 23-24	FY 24-25
Revenue Summary				
General Fund Countywide	10,273	11,083	12,797	13,214
Carryover	255,924	263,778	270,955	318,232
Collection Fees and Charges	169,072	181,442	195,408	248,673
Disposal Fees and Charges	158,185	170,209	166,278	174,275
Interest Earnings	2,218	15,317	2,500	2,500
Intradepartmental Transfers	186	211	199	207
Other	0	25,500	0	0
Recyclable Material Sales	1,383	380	0	0
Resource Recovery Energy Sales	17,390	9,381	6,000	0
Transfer Fees	9,729	11,312	11,087	12,259
Utility Service Fee	20,827	21,750	21,000	22,000
Federal Funds	0	40,000	0	0
Federal Grants	4,606	1,852	0	618
Federal Grants - ARP Act	11,000	0	0	0
Total Revenues	660,793	752,215	686,224	791,978
Operating Expenditures				
Summary				
Salary	74,454	78,406	84,309	89,347
Fringe Benefits	34,431	34,992	38,068	42,653
Court Costs	3	5	7	7
Contractual Services	172,624	175,572	197,545	202,845
Other Operating	18,139	47,840	24,978	23,487
Charges for County Services	57,848	57,682	65,038	65,635
Grants to Outside Organizations	400	12	125	125
Capital	12,421	14,725	1,224	1,039
Total Operating Expenditures	370,320	409,234	411,294	425,138
Non-Operating Expenditures				
Summary				
Transfers	7,115	14,192	14,285	59,338
Distribution of Funds In Trust	1,622	1,718	1,771	1,904
Debt Service	17,958	21,106	52,078	28,640
Depreciation, Amortizations and Depletion	0	0	0	0
Reserve	0	0	206,796	276,958
Total Non-Operating Expenditures	26,695	37,016	274,930	366,840

	Total F	tions		
dollars in thousands)	Budget	Adopted	Budget	Adopted
Expenditure By Program	FY 23-24	FY 24-25	FY 23-24	FY 24-25
Strategic Area: Neighborhood	and Infrasti	ucture		
Office of the	74,065	75,040	157	159
Director/Administration and				
Financial Services				
Collection Operations	165,480	173,286	607	605
Disposal Operations	85,309	148,400	301	301
Environmental and Technical	73,444	14,991	L 45	46
Services				
Mosquito Control and	12,996	13,42	L 62	61
Habitat Management				
Total Operating Expenditures	411,294	425,138	3 1,172	1,172

CAPITAL BUDGET SUMMARY

(dollars in thousands)	PRIOR	FY 24-25	FY 25-26	FY 26-27	FY 27-28	FY 28-29	FY 29-30	FUTURE	TOTAL
Revenue									
CIIP Program Bonds	470	0	0	0	0	0	0	0	470
CIIP Program Financing	0	285	6,815	0	0	0	0	0	7,100
Collections Operating	510	170	199	163	0	0	0	0	1,042
Maintenance									
Disposal Operating	0	141	72	0	0	0	0	0	213
Maintenance									
Future Solid Waste Disp.	0	0	0	36,500	36,500	33,450	3,855	144,846	255,151
Notes/Bonds									
Resilient Florida Grant Program	558	618	50	0	0	0	0	0	1,226
Solid Waste System Rev. Bonds	63,048	1,085	755	1,500	2,715	0	0	0	69,103
Series 2005									
Utility Service Fee	1,970	3,540	17,383	300	9,307	13,375	0	10,619	56,494
Waste Collection Operating	3,360	2,946	7,065	767	228	874	251	19,724	35,215
Fund									
Waste Disposal Operating Fund	21,432	52,541	32,169	10,360	21,820	19,605	5,919	24,233	188,079
Total:	91,348	61,326	64,508	49,590	70,570	67,304	10,025	199,422	614,093
Expenditures									
Strategic Area: NI									
Environmental Projects	470	285	6,815	0	0	0	0	0	7,570
Infrastructure Improvements	1,226	1,650	426	0	0	0	0	0	3,302
Waste Collection	3,870	3,116	7,264	930	228	874	251	19,724	36,257
Waste Disposal	13,004	16,002	13,760	40,240	38,510	37,118	5,637	105,340	269,611
Waste Disposal Environmental	48,052	59,018	40,774	8,420	33,282	29,312	4,137	74,358	297,353
Projects									
Total:	66,622	80,071	69,039	49,590	72,020	67,304	10,025	199,422	614,093

FUNDED CAPITAL PROGRAMS

(dollars in thousands)

COLLECTION FACILITY INFRASTRUCTURE IMPROVEMENTS (FUTURE PROJECTS) PROGRAM #: 2000003350

DESCRIPTION: Perform various infrastructure improvements to include entrance sign, fencing, asphalting/blacktopping,

stripping, impact resistant windows and other various infrastructure improvements as needed

LOCATION: Various Sites District Located: 1,2,7,8,9,10,12,13 Unincorporated Miami-Dade County District(s) Served: Countywide

REVENUE SCHEDULE: PRIOR 2025-26 2026-27 2027-28 2029-30 **FUTURE** 2024-25 2028-29 Waste Collection Operating Fund 0 0 0 0 0

TOTAL REVENUES:	0	0	0	0	0	0	0	19,724	19,724
EXPENDITURE SCHEDULE:	PRIOR	2024-25	2025-26	2026-27	2027-28	2028-29	2029-30	FUTURE	TOTAL
Infrastructure Improvements	0	0	0	0	0	0	0	11,029	11,029
Major Machinery and Equipment	0	0	0	0	0	0	0	1,750	1,750
Planning and Design	0	0	0	0	0	0	0	5,572	5,572
Project Contingency	0	0	0	0	0	0	0	1,373	1,373
TOTAL EXPENDITURES:	0	0	0	0	0	0	0	19 72/	19 72/

TOTAL

19,724

19,724

COLLECTION FACILITY INFRASTRUCTURE IMPROVEMENTS - 3A COLLECTION FACILITY PROGRAM #: 2000001375

DESCRIPTION: Perform various infrastructure improvements to include but not limited to entrance signs, blacktopping,

asphalting and striping of parking lot, refurbishment of restrooms and complete various other infrastructure

improvements

LOCATION: 18701 NE 6 Ave District Located: 1

Unincorporated Miami-Dade County District(s) Served: Countywide

REVENUE SCHEDULE:	PRIOR	2024-25	2025-26	2026-27	2027-28	2028-29	2029-30	FUTURE	TOTAL
Collections Operating Maintenance	47	56	0	0	0	0	0	0	103
Waste Collection Operating Fund	0	0	0	0	0	218	0	0	218
TOTAL REVENUES:	47	56	0	0	0	218	0	0	321
EXPENDITURE SCHEDULE:	PRIOR	2024-25	2025-26	2026-27	2027-28	2028-29	2029-30	FUTURE	TOTAL
Infrastructure Improvements	0	50	0	0	0	116	0	0	166
Planning and Design	47	1	0	0	0	82	0	0	130
Project Contingency	0	5	0	0	0	20	0	0	25
TOTAL EXPENDITURES:	47	56	0	0	0	218	0	0	321

COLLECTION FACILITY INFRASTRUCTURE IMPROVEMENTS - 3A COLLECTION FACILITY (TRUCK WASH UPGRADE) PROGRAM #: 2000001387

DESCRIPTION: Install an automated truck-wash unit and one manual unit in the second bay at the 3A Collection Facility and

complete various other infrastructure improvements

LOCATION: 18701 NE 6 Ave District Located:

REVENUE SCHEDULE:	PRIOR	2024-25	2025-26	2026-27	2027-28	2028-29	2029-30	FUTURE	TOTAL
Waste Collection Operating Fund	350	350	0	0	0	0	0	0	700
TOTAL REVENUES:	350	350	0	0	0	0	0	0	700
EXPENDITURE SCHEDULE:	PRIOR	2024-25	2025-26	2026-27	2027-28	2028-29	2029-30	FUTURE	TOTAL
Infrastructure Improvements	200	200	0	0	0	0	0	0	400
Planning and Design	100	100	0	0	0	0	0	0	200
Project Contingency	50	50	0	0	0	0	0	0	100
TOTAL EXPENDITURES:	350	350	0	0	0	0	0	0	700

COLLECTION FACILITY INFRASTRUCTURE IMPROVEMENTS - 3B COLLECTION FACILITY PROGRAM #: 2000001376

DESCRIPTION: Perform various infrastructure improvements including but not limited to entrance signs, blacktopping,

asphalting and striping of parking lot, refurbishment of restrooms and various other infrastructure

improvements

LOCATION: 8000 SW 107 Ave District Located: 10

Unincorporated Miami-Dade County District(s) Served: Countywide

REVENUE SCHEDULE:	PRIOR	2024-25	2025-26	2026-27	2027-28	2028-29	2029-30	FUTURE	TOTAL
Collections Operating Maintenance	0	13	33	0	0	0	0	0	46
Waste Collection Operating Fund	732	4	273	182	20	0	0	0	1,211
TOTAL REVENUES:	732	17	306	182	20	0	0	0	1,257
EXPENDITURE SCHEDULE:	PRIOR	2024-25	2025-26	2026-27	2027-28	2028-29	2029-30	FUTURE	TOTAL
Infrastructure Improvements	363	0	130	158	0	0	0	0	651
Major Machinery and Equipment	200	0	0	0	0	0	0	0	200
Planning and Design	119	13	148	8	0	0	0	0	288
Project Contingency	50	4	28	16	20	0	0	0	118
TOTAL EXPENDITURES:	732	17	306	182	20	0	0	0	1,257

COLLECTION FACILITY INFRASTRUCTURE IMPROVEMENTS - 3B COLLECTION FACILITY (TRUCK WASH UPGRADE) PROGRAM #: 2000001388

DESCRIPTION: Install an automated truck-wash unit and one manual unit in the second bay, at the 3B Collection Facility and

complete various other infrastructure improvements

LOCATION: 8000 SW 107 Ave District Located: 10

REVENUE SCHEDULE: Waste Collection Operating Fund	PRIOR 350	2024-25 350	2025-26 0	2026-27 0	2027-28 0	2028-29 0	2029-30 0	FUTURE 0	TOTAL 700
TOTAL REVENUES:	350	350	0	0	0	0	0	0	700
EXPENDITURE SCHEDULE:	PRIOR	2024-25	2025-26	2026-27	2027-28	2028-29	2029-30	FUTURE	TOTAL
Infrastructure Improvements	200	200	0	0	0	0	0	0	400
Planning and Design	100	100	0	0	0	0	0	0	200
Project Contingency	50	50	0	0	0	0	0	0	100
TOTAL EXPENDITURES:	350	350	0	0	0	0	0	0	700

COLLECTION FACILITY INFRASTRUCTURE IMPROVEMENTS - 58 STREET COLLECTION FACILITY

DESCRIPTION:

charging stations, entrance signs, blacktopping, asphalting and striping of parking lot, refurbishment of restrooms and various other infrastructure improvements; perform structural and electrical repairs to certify building occupancy for 40/50 Year Building Recertification as per Section 8-11 (f) of the Miami-Dade County

Perform various infrastructure improvements including but not limited to designing and constructing electric

PROGRAM #: 2000001377

Code

LOCATION: 8701 NW 58 St District Located: 12

> Unincorporated Miami-Dade County District(s) Served: Countywide

REVENUE SCHEDULE:	PRIOR	2024-25	2025-26	2026-27	2027-28	2028-29	2029-30	FUTURE	TOTAL
Collections Operating Maintenance	0	0	103	163	0	0	0	0	266
Waste Collection Operating Fund	660	903	920	0	0	0	0	0	2,483
TOTAL REVENUES:	660	903	1,023	163	0	0	0	0	2,749
EXPENDITURE SCHEDULE:	PRIOR	2024-25	2025-26	2026-27	2027-28	2028-29	2029-30	FUTURE	TOTAL
Infrastructure Improvements	287	700	836	158	0	0	0	0	1,981
Major Machinery and Equipment	200	0	0	0	0	0	0	0	200
Permitting	5	5	3	5	0	0	0	0	18
Planning and Design	160	176	165	0	0	0	0	0	501
Project Contingency	8	22	19	0	0	0	0	0	49
TOTAL EXPENDITURES:	660	903	1,023	163	0	0	0	0	2,749

COLLECTION FACILITY INFRASTRUCTURE IMPROVEMENTS - 58 STREET COLLECTION PROGRAM #: 2000001389 **FACILITY (TRUCK WASH UPGRADE)**

DESCRIPTION: Install an automated truck-wash unit and one manual unit in the second bay at the NW 58 Street Collection

Facility and complete various other infrastructure improvements

LOCATION: 8701 NW 58 St District Located: 12

Unincorporated Miami-Dade County Countywide District(s) Served:

REVENUE SCHEDULE:	PRIOR	2024-25	2025-26	2026-27	2027-28	2028-29	2029-30	FUTURE	TOTAL
Waste Collection Operating Fund	0	75	800	0	0	0	0	0	875
TOTAL REVENUES:	0	75	800	0	0	0	0	0	875
EXPENDITURE SCHEDULE:	PRIOR	2024-25	2025-26	2026-27	2027-28	2028-29	2029-30	FUTURE	TOTAL
Infrastructure Improvements	0	0	250	0	0	0	0	0	250
Major Machinery and Equipment	0	0	500	0	0	0	0	0	500
Planning and Design	0	75	0	0	0	0	0	0	75
Project Contingency	0	0	50	0	0	0	0	0	50
TOTAL EXPENDITURES:	0	75	800	0	0	0	0	0	875

COLLECTION FACILITY INFRASTRUCTURE IMPROVEMENTS - CHAPMAN FIELD TRASH AND RECYCLING CENTER PROGRAM #: 2000001371

65

DESCRIPTION: Perform various infrastructure improvements to include entrance signs, fencing, blacktopping, asphalting and

striping of parking lot, installation of impact resistant windows and various other infrastructure

improvements

LOCATION: 13600 SW 60 Ave District Located:

Unincorporated Miami-Dade County District(s) Served: Countywide

REVENUE SCHEDULE: Waste Collection Operating Fund	PRIOR 706	2024-25 0	2025-26 609	2026-27 0	2027-28 0	2028-29 0	2029-30 0	FUTURE 0	TOTAL 1,315
TOTAL REVENUES:	706	0	609	0	0	0	0	0	1,315
EXPENDITURE SCHEDULE:	PRIOR	2024-25	2025-26	2026-27	2027-28	2028-29	2029-30	FUTURE	TOTAL
Infrastructure Improvements	706	0	400	0	0	0	0	0	1,106
Permitting	0	0	5	0	0	0	0	0	5
Planning and Design	0	0	156	0	0	0	0	0	156
Project Contingency	0	0	48	0	0	0	0	0	48
TOTAL EXPENDITURES:	706	0	609	0	0	0	0	0	1,315

COLLECTION FACILITY INFRASTRUCTURE IMPROVEMENTS - EUREKA DRIVE TRASH AND RECYCLING CENTER

PROGRAM #: 2000001370



DESCRIPTION: Perform various infrastructure improvements to include entrance signs, fencing, blacktopping, asphalting and

striping of parking lot, installation of impact resistant windows and various other infrastructure $% \left(1\right) =\left(1\right) \left(1\right) \left($

improvements

LOCATION: 9401 SW 184 St District Located:

Palmetto Bay District(s) Served: Countywide

REVENUE SCHEDULE:	PRIOR	2024-25	2025-26	2026-27	2027-28	2028-29	2029-30	FUTURE	TOTAL
Collections Operating Maintenance	191	4	0	0	0	0	0	0	195
Waste Collection Operating Fund	216	150	308	28	0	0	0	0	702
TOTAL REVENUES:	407	154	308	28	0	0	0	0	897
EXPENDITURE SCHEDULE:	PRIOR	2024-25	2025-26	2026-27	2027-28	2028-29	2029-30	FUTURE	TOTAL
Infrastructure Improvements	345	103	185	25	0	0	0	0	658
Permitting	0	5	0	0	0	0	0	0	5
Planning and Design	35	34	97	0	0	0	0	0	166
Project Contingency	27	12	26	3	0	0	0	0	68
TOTAL EXPENDITURES:	407	154	308	28	0	0	0	0	897

COLLECTION FACILITY INFRASTRUCTURE IMPROVEMENTS - GOLDEN GLADES TRASH AND RECYCLING CENTER

PROGRAM #: 2000001362

63

DESCRIPTION: Perform various infrastructure improvements to include entrance signs, fencing, blacktopping, asphalting and

striping of parking lot, installation of impact resistant windows and various other infrastructure

improvements

LOCATION: 140 NW 160 St

District Located: 2

Unincorporated Miami-Dade County District(s) Served: Countywide

REVENUE SCHEDULE:	PRIOR	2024-25	2025-26	2026-27	2027-28	2028-29	2029-30	FUTURE	TOTAL
Waste Collection Operating Fund	0	139	501	11	0	0	0	0	651
TOTAL REVENUES:	0	139	501	11	0	0	0	0	651
EXPENDITURE SCHEDULE:	PRIOR	2024-25	2025-26	2026-27	2027-28	2028-29	2029-30	FUTURE	TOTAL
Infrastructure Improvements	0	90	342	10	0	0	0	0	442
Permitting	0	5	2	0	0	0	0	0	7
Planning and Design	0	34	115	0	0	0	0	0	149
Project Contingency	0	10	42	1	0	0	0	0	53
TOTAL EXPENDITURES:	0	139	501	11	0	0	0	0	651

COLLECTION FACILITY INFRASTRUCTURE IMPROVEMENTS - MOODY DRIVE TRASH AND RECYCLING CENTER

PROGRAM #: 2000001369



DESCRIPTION: Perform various infrastructure improvements to include entrance signs, fencing, blacktopping, asphalting and

striping of parking lot, installation of impact resistant windows and various other infrastructure

improvements

LOCATION: 12970 SW 268 St District Located:

REVENUE SCHEDULE: Waste Collection Operating Fund	PRIOR 40	2024-25 85	2025-26 294	2026-27 55	2027-28 0	2028-29 0	2029-30 251	FUTURE 0	TOTAL 725
TOTAL REVENUES:	40	85	294	55	0	0	251	0	725
EXPENDITURE SCHEDULE:	PRIOR	2024-25	2025-26	2026-27	2027-28	2028-29	2029-30	FUTURE	TOTAL
Infrastructure Improvements	0	75	175	50	0	0	204	0	504
Permitting	0	0	0	0	0	0	3	0	3
Planning and Design	40	0	96	0	0	0	22	0	158
Project Contingency	0	10	23	5	0	0	22	0	60
TOTAL EXPENDITURES:	40	85	294	55	0	0	251	0	725

COLLECTION FACILITY INFRASTRUCTURE IMPROVEMENTS - NORTH DADE TRASH AND RECYCLING CENTER

DESCRIPTION: Perform various infrastructure improvements to include entrance signs, blacktopping, asphalting and striping

of parking lot, installation of impact resistant windows and various other infrastructure improvements

LOCATION: 21500 NW 47 Ave District Located: 1

Unincorporated Miami-Dade County District(s) Served: Countywide

REVENUE SCHEDULE: Collections Operating Maintenance Waste Collection Operating Fund	PRIOR 0 0	2024-25 0 0	2025-26 61 326	2026-27 0 0	2027-28 0 0	2028-29 0 0	2029-30 0 0	FUTURE 0 0	TOTAL 61 326
TOTAL REVENUES:	0	0	387	0	0	0	0	0	387
EXPENDITURE SCHEDULE:	PRIOR	2024-25	2025-26	2026-27	2027-28	2028-29	2029-30	FUTURE	TOTAL
Infrastructure Improvements	0	0	235	0	0	0	0	0	235
Planning and Design	0	0	124	0	0	0	0	0	124
Project Contingency	0	0	28	0	0	0	0	0	28
TOTAL EXPENDITURES:	0	0	387	0	0	0	0	0	387

COLLECTION FACILITY INFRASTRUCTURE IMPROVEMENTS - NORWOOD TRASH AND RECYCLING CENTER

DESCRIPTION: Perform various infrastructure improvements to include entrance signs, fencing, blacktopping, asphalting and

striping of parking lot, installation of impact resistant windows and various other infrastructure

improvements

LOCATION: 19901 NW 7 Ave District Located: 1

Miami Gardens District(s) Served: Countywide

REVENUE SCHEDULE: 2025-26 **FUTURE** TOTAL **PRIOR** 2024-25 2026-27 2027-28 2028-29 2029-30 Waste Collection Operating Fund 0 0 602 5 0 0 607 **TOTAL REVENUES:** 0 0 602 5 0 0 0 0 607 **EXPENDITURE SCHEDULE:** PRIOR 2024-25 2025-26 2026-27 2027-28 2028-29 2029-30 **FUTURE** TOTAL Infrastructure Improvements 0 0 400 5 0 0 0 0 405 Permitting 0 0 13 0 0 0 0 0 13 Planning and Design 0 0 150 0 0 0 0 0 150 0 0 0 0 0 0 **Project Contingency** 39 0 39 **TOTAL EXPENDITURES:** 602 607



2000001368

2000001367

PROGRAM #:

COLLECTION FACILITY INFRASTRUCTURE IMPROVEMENTS - PALM SPRINGS NORTH TRASH AND RECYCLING CENTER

DESCRIPTION: Perform various infrastructure improvements to include entrance signs, fencing, blacktopping, asphalting of

parking lot and striping, installation of impact resistant windows and various other infrastructure

improvements

LOCATION: 7870 NW 178 St District Located:

Unincorporated Miami-Dade County District(s) Served: Countywide

REVENUE SCHEDULE: Waste Collection Operating Fund	PRIOR 0	2024-25 140	2025-26 569	2026-27 10	2027-28 0	2028-29 0	2029-30 0	FUTURE 0	TOTAL 719
TOTAL REVENUES:	0	140	569	10	0	0	0	0	719
EXPENDITURE SCHEDULE:	PRIOR	2024-25	2025-26	2026-27	2027-28	2028-29	2029-30	FUTURE	TOTAL
Infrastructure Improvements	0	90	395	10	0	0	0	0	495
Permitting	0	5	2	0	0	0	0	0	7
Planning and Design	0	35	115	0	0	0	0	0	150
Project Contingency	0	10	57	0	0	0	0	0	67
TOTAL EXPENDITURES:	0	140	569	10	0	0	0	0	719

COLLECTION FACILITY INFRASTRUCTURE IMPROVEMENTS - RICHMOND HEIGHTS TRASH AND RECYCLING CENTER

DESCRIPTION: Perform various infrastructure improvements to include entrance signs, fencing, blacktopping, asphalting and

striping of parking lot, installation of impact resistant windows and various other infrastructure

improvements as deemed necessary

LOCATION: 14050 Boggs Dr District Located:

Unincorporated Miami-Dade County District(s) Served: Countywide

REVENUE SCHEDULE: PRIOR 2024-25 2025-26 2026-27 2027-28 2028-29 2029-30 **FUTURE** TOTAL Waste Collection Operating Fund 0 140 303 196 0 0 0 639 **TOTAL REVENUES:** 0 140 303 196 0 0 0 0 639 **EXPENDITURE SCHEDULE:** PRIOR 2024-25 2025-26 2026-27 2027-28 2028-29 2029-30 **FUTURE** TOTAL Infrastructure Improvements 0 90 190 162 0 0 n n 442 Permitting 0 5 0 0 0 0 0 2 7 0 35 97 17 0 0 0 0 149 Planning and Design 0 10 **Project Contingency** 15 0 0 0 0 41 16 **TOTAL EXPENDITURES:** 0 140 303 196 0 0 0 0 639



2000001361

2000001412

PROGRAM #:

COLLECTION FACILITY INFRASTRUCTURE IMPROVEMENTS - SNAPPER CREEK TRASH AND RECYCLING CENTER PROGRAM #: 2000001366

DESCRIPTION: Perform various infrastructure improvements to include entrance signs, fencing, blacktopping, asphalting and

striping of parking lot, installation of impact resistant windows and various other infrastructure

improvements

LOCATION: 2200 SW 117 Ave District Located: 1

Unincorporated Miami-Dade County District(s) Served: Countywide

REVENUE SCHEDULE: Waste Collection Operating Fund	PRIOR 226	2024-25 5	2025-26 476	2026-27 180	2027-28 0	2028-29 0	2029-30 0	FUTURE 0	TOTAL 887
TOTAL REVENUES:	226	5	476	180	0	0	0	0	887
EXPENDITURE SCHEDULE:	PRIOR	2024-25	2025-26	2026-27	2027-28	2028-29	2029-30	FUTURE	TOTAL
Infrastructure Improvements	180	0	300	145	0	0	0	0	625
Permitting	0	0	0	2	0	0	0	0	2
Planning and Design	28	0	138	17	0	0	0	0	183
Project Contingency	18	5	38	16	0	0	0	0	77
TOTAL EXPENDITURES:	226	5	476	180	0	0	0	0	887

COLLECTION FACILITY INFRASTRUCTURE IMPROVEMENTS - SOUTH MIAMI HEIGHTS TRASH AND RECYCLING CENTER

DESCRIPTION: Perform various infrastructure improvements to include entrance signs, fencing, blacktopping, asphalting and

striping of parking lot, installation of impact resistant windows and various other infrastructure

improvements

LOCATION: 20800 SW 117 Ct District Located: 9

Unincorporated Miami-Dade County District(s) Served: Countywide

REVENUE SCHEDULE:	PRIOR	2024-25	2025-26	2026-27	2027-28	2028-29	2029-30	FUTURE	TOTAL
Waste Collection Operating Fund	0	0	476	0	208	0	0	0	684
TOTAL REVENUES:	0	0	476	0	208	0	0	0	684
EXPENDITURE SCHEDULE:	PRIOR	2024-25	2025-26	2026-27	2027-28	2028-29	2029-30	FUTURE	TOTAL
Infrastructure Improvements	0	0	300	0	170	0	0	0	470
Permitting	0	0	5	0	2	0	0	0	7
Planning and Design	0	0	133	0	18	0	0	0	151
Project Contingency	0	0	38	0	18	0	0	0	56
TOTAL EXPENDITURES:	0	0	476	0	208	0	0	0	684



2000001365

COLLECTION FACILITY INFRASTRUCTURE IMPROVEMENTS - SUNSET KENDALL TRASH AND RECYCLING CENTER

DESCRIPTION: Perform various infrastructure improvements to include entrance signs, fencing, blacktopping, asphalting and

striping of parking lot, installation of impact resistant windows and various other infrastructure

improvements

LOCATION: 8000 SW 107 Ave District Located: 10

Unincorporated Miami-Dade County District(s) Served: Countywide

REVENUE SCHEDULE: Collections Operating Maintenance Waste Collection Operating Fund	PRIOR 92 40	2024-25 0 390	2025-26 0 35	2026-27 0 0	2027-28 0 0	2028-29 0 0	2029-30 0 0	FUTURE 0 0	TOTAL 92 465
TOTAL REVENUES:	132	390	35	0	0	0	0	0	557
EXPENDITURE SCHEDULE:	PRIOR	2024-25	2025-26	2026-27	2027-28	2028-29	2029-30	FUTURE	TOTAL
Infrastructure Improvements	75	265	35	0	0	0	0	0	375
Planning and Design	57	98	0	0	0	0	0	0	155
Project Contingency	0	27	0	0	0	0	0	0	27
TOTAL EXPENDITURES:	132	390	35	0	0	0	0	0	557

COLLECTION FACILITY INFRASTRUCTURE IMPROVEMENTS - WEST LITTLE RIVER TRASH AND RECYCLING CENTER

DESCRIPTION: Perform various infrastructure improvements to include entrance signs, fencing, blacktopping, asphalting and

striping of parking lot, installation of impact resistant windows and various other infrastructure ${\sf var}$

improvements

LOCATION: 1830 NW 79 St District Located:

Unincorporated Miami-Dade County District(s) Served: Countywide

REVENUE SCHEDULE:	PRIOR	2024-25	2025-26	2026-27	2027-28	2028-29	2029-30	FUTURE	TOTAL
Collections Operating Maintenance	0	82	2	0	0	0	0	0	84
Waste Collection Operating Fund	40	90	279	50	0	300	0	0	759
TOTAL REVENUES:	40	172	281	50	0	300	0	0	843
EXPENDITURE SCHEDULE:	PRIOR	2024-25	2025-26	2026-27	2027-28	2028-29	2029-30	FUTURE	TOTAL
Infrastructure Improvements	0	155	150	50	0	248	0	0	603
Permitting	0	0	0	0	0	3	0	0	3
Planning and Design	40	7	96	0	0	22	0	0	165
Project Contingency	0	10	35	0	0	27	0	0	72
TOTAL EXPENDITURES:	40	172	281	50	0	300	0	0	843



PROGRAM #: 2000001364

2000001360

COLLECTION FACILITY INFRASTRUCTURE IMPROVEMENTS - WEST PERRINE TRASH AND RECYCLING CENTER PROGRAM #: 2000001363

DESCRIPTION: Perform various infrastructure improvements to include entrance signs, fencing, blacktopping, asphalting and

striping of parking lot, installation of impact resistant windows and various other infrastructure

improvements

LOCATION: 16651 SW 107 Ave District Located: 9

Unincorporated Miami-Dade County District(s) Served: Countywide

REVENUE SCHEDULE: Collections Operating Maintenance Waste Collection Operating Fund	PRIOR 180 0	2024-25 15 125	2025-26 0 294	2026-27 0 50	2027-28 0 0	2028-29 0 356	2029-30 0 0	FUTURE 0 0	TOTAL 195 825
TOTAL REVENUES:	180	140	294	50	0	356	0	0	1,020
EXPENDITURE SCHEDULE:	PRIOR	2024-25	2025-26	2026-27	2027-28	2028-29	2029-30	FUTURE	TOTAL
Infrastructure Improvements	140	90	175	50	0	300	0	0	755
Permitting	0	5	0	0	0	2	0	0	7
Planning and Design	26	35	96	0	0	22	0	0	179
Project Contingency	14	10	23	0	0	32	0	0	79
TOTAL EXPENDITURES:	180	140	294	50	0	356	0	0	1,020

DISPOSAL FACILITY IMPROVEMENTS (FUTURE PROJECTS) - NORTH DADE LANDFILL (INFRASTRUCTURE IMPROVEMENTS) PROGRAM #: 2000003360

DESCRIPTION: Provide various infrastructure improvements as necessary to the North Dade Landfill administrative building

LOCATION: 21500 NW 47 Ave District Located: 1

REVENUE SCHEDULE:	PRIOR	2024-25	2025-26	2026-27	2027-28	2028-29	2029-30	FUTURE	TOTAL
Waste Disposal Operating Fund	0	0	0	0	0	165	0	2,088	2,253
TOTAL REVENUES:	0	0	0	0	0	165	0	2,088	2,253
EXPENDITURE SCHEDULE:	PRIOR	2024-25	2025-26	2026-27	2027-28	2028-29	2029-30	FUTURE	TOTAL
Infrastructure Improvements	0	0	0	0	0	100	0	1,184	1,284
Major Machinery and Equipment	0	0	0	0	0	0	0	400	400
Planning and Design	0	0	0	0	0	65	0	471	536
Project Contingency	0	0	0	0	0	0	0	33	33
TOTAL EXPENDITURES:	0	0	0	0	0	165	0	2,088	2,253

DISPOSAL FACILITY INFRASTRUCTURE IMPROVEMENTS (FUTURE HOME CHEMICAL CENTER IMPROVEMENTS)

PROGRAM #: 2000001386

DESCRIPTION: Provide future improvements to the South Dade and 58 Street Home Chemical Centers access roads,

buildings, facilities and various other infrastructure improvements

LOCATION: Various Sites District Located: 8,12

Unincorporated Miami-Dade County District(s) Served: Countywide

REVENUE SCHEDULE: Waste Disposal Operating Fund	PRIOR 0	2024-25 0	2025-26 0	2026-27 0	2027-28 0	2028-29 0	2029-30 0	FUTURE 810	TOTAL 810
TOTAL REVENUES:	0	0	0	0	0	0	0	810	810
EXPENDITURE SCHEDULE:	PRIOR	2024-25	2025-26	2026-27	2027-28	2028-29	2029-30	FUTURE	TOTAL
Infrastructure Improvements	0	0	0	0	0	0	0	580	580
Planning and Design	0	0	0	0	0	0	0	151	151
Project Contingency	0	0	0	0	0	0	0	79	79
TOTAL EXPENDITURES:	0	0	0	0	0	0	0	810	810

DISPOSAL FACILITY INFRASTRUCTURE IMPROVEMENTS (FUTURE PROJECTS) - CENTRAL TRANSFER STATION

PROGRAM #: 2000003358

DESCRIPTION: Perform improvements at the Central Transfer Station to include asphalting of access roads, entrance signs,

upgrade of storm-water management system, visual barriers, exterior painting of buildings and various other

infrastructure improvements

LOCATION: 1150 NW 20 St District Located: 3

City of Miami District(s) Served: Countywide

REVENUE SCHEDULE:	PRIOR	2024-25	2025-26	2026-27	2027-28	2028-29	2029-30	FUTURE	TOTAL
Future Solid Waste Disp.	0	0	0	0	0	0	0	5,155	5,155
Notes/Bonds									
Waste Disposal Operating Fund	0	0	0	0	0	0	0	392	392
TOTAL REVENUES:	0	0	0	0	0	0	0	5,547	5,547
EXPENDITURE SCHEDULE:	PRIOR	2024-25	2025-26	2026-27	2027-28	2028-29	2029-30	FUTURE	TOTAL
Infrastructure Improvements	0	0	0	0	0	0	0	4,271	4,271
Planning and Design	0	0	0	0	0	0	0	815	815
Project Contingency	0	0	0	0	0	0	0	461	461
TOTAL EXPENDITURES:	0	0	0	0	0	0	0	5,547	5,547

PROGRAM #: 2000003356

DISPOSAL FACILITY INFRASTRUCTURE IMPROVEMENTS (FUTURE PROJECTS) - GENERATORS

DESCRIPTION: Install emergency generators at the South Dade and North Dade Landfills, Northeast Transfer, Central

Transfer Station, and Resource Recovery and other infrastructure improvements LOCATION: Various Sites District Located:

Various Sites District Located: Systemwide Throughout Miami-Dade County District(s) Served: Countywide

REVENUE SCHEDULE: Waste Disposal Operating Fund	PRIOR 0	2024-25 0	2025-26 0	2026-27 0	2027-28 0	2028-29 0	2029-30 0	FUTURE 2,222	TOTAL 2,222
TOTAL REVENUES:	0	0	0	0	0	0	0	2,222	2,222
EXPENDITURE SCHEDULE:	PRIOR	2024-25	2025-26	2026-27	2027-28	2028-29	2029-30	FUTURE	TOTAL
Infrastructure Improvements	0	0	0	0	0	0	0	560	560
Major Machinery and Equipment	0	0	0	0	0	0	0	1,000	1,000
Planning and Design	0	0	0	0	0	0	0	578	578
Project Contingency	0	0	0	0	0	0	0	84	84
TOTAL EXPENDITURES:	0	0	0	0	0	0	0	2,222	2,222

DISPOSAL FACILITY INFRASTRUCTURE IMPROVEMENTS (FUTURE PROJECTS) - NORTH DADE LANDFILL (SCALE HOUSE) PROGRAM #: 2000003361

DESCRIPTION: Install cameras and canopies over scales; renovate restrooms and provide various other infrastructure

improvements as necessary at the North Dade Landfill

LOCATION: 21500 NW 47 Ave District Located:

REVENUE SCHEDULE: Waste Disposal Operating Fund	PRIOR 0	2024-25 0	2025-26 0	2026-27 0	2027-28 0	2028-29 0	2029-30 0	FUTURE 512	TOTAL 512
TOTAL REVENUES:	0	0	0	0	0	0	0	512	512
EXPENDITURE SCHEDULE:	PRIOR	2024-25	2025-26	2026-27	2027-28	2028-29	2029-30	FUTURE	TOTAL
Infrastructure Improvements	0	0	0	0	0	0	0	380	380
Planning and Design	0	0	0	0	0	0	0	86	86
Project Contingency	0	0	0	0	0	0	0	46	46
TOTAL EXPENDITURES:	0	0	0	0	0	0	0	512	512

DISPOSAL FACILITY INFRASTRUCTURE IMPROVEMENTS (FUTURE PROJECTS) - NORTHEAST TRANSFER STATION PROGRAM #: 2000003362

DESCRIPTION: Provide various improvements to include asphalting of access roads, upgrading the storm-water

management system, removing visual barriers, updating entrance signs, exterior painting of buildings and

various other infrastructure improvements

LOCATION: 18701 NE 6 Ave District Located:

Unincorporated Miami-Dade County District(s) Served: Countywide

REVENUE SCHEDULE: Future Solid Waste Disp. Notes/Bonds	PRIOR 0	2024-25 0	2025-26 0	2026-27 0	2027-28 0	2028-29 0	2029-30 0	FUTURE 11,897	TOTAL 11,897
Waste Disposal Operating Fund	0	0	0	0	0	0	0	160	160
TOTAL REVENUES:	0	0	0	0	0	0	0	12,057	12,057
EXPENDITURE SCHEDULE:	PRIOR	2024-25	2025-26	2026-27	2027-28	2028-29	2029-30	FUTURE	TOTAL
Infrastructure Improvements	0	0	0	0	0	0	0	8,920	8,920
Planning and Design	0	0	0	0	0	0	0	2,156	2,156
Project Contingency	0	0	0	0	0	0	0	981	981
TOTAL EXPENDITURES:	0	0	0	0	0	0	0	12,057	12,057

DISPOSAL FACILITY INFRASTRUCTURE IMPROVEMENTS (FUTURE PROJECTS) - NORTHEAST TRASFER STATION (EQUIPMENT - PHASE 2)

DESCRIPTION: Replace scales, barrier arms, compactors and grizzles, odor control systems, leachate pumps and control

panels, fiber optics, and telephone systems and provide various other infrastructure improvements at the

PROGRAM #: 2000003364

Northeast Transfer Station

LOCATION: 18701 NE 6 Ave District Located:

REVENUE SCHEDULE:	PRIOR	2024-25	2025-26	2026-27	2027-28	2028-29	2029-30	FUTURE	TOTAL
Future Solid Waste Disp.	0	0	0	0	0	0	0	9,038	9,038
Notes/Bonds									
Waste Disposal Operating Fund	0	0	0	0	0	708	358	0	1,066
TOTAL REVENUES:	0	0	0	0	0	708	358	9,038	10,104
EXPENDITURE SCHEDULE:	PRIOR	2024-25	2025-26	2026-27	2027-28	2028-29	2029-30	FUTURE	TOTAL
Infrastructure Improvements	0	0	0	0	0	700	350	3,270	4,320
Major Machinery and Equipment	0	0	0	0	0	0	0	5,000	5,000
Planning and Design	0	0	0	0	0	8	8	168	184
Project Contingency	0	0	0	0	0	0	0	600	600
TOTAL EXPENDITURES:	0	0	0	0	0	708	358	9.038	10.104

DISPOSAL FACILITY INFRASTRUCTURE IMPROVEMENTS (FUTURE PROJECTS) - NORTHEAST TRASFER STATION (EQUIPMENT - PHASE I)

DESCRIPTION: Replace scales, barrier arms, compactors and grizzles, odor control systems, leachate pumps and control

panels, fiber optics, and telephone systems and provide various other infrastructure improvements at the

PROGRAM #: 2000003363

Northeast Transfer Station

LOCATION: 18701 NE 6 Ave District Located:

Unincorporated Miami-Dade County District(s) Served: Countywide

REVENUE SCHEDULE: Future Solid Waste Disp. Notes/Bonds	PRIOR 0	2024-25 0	2025-26 0	2026-27 0	2027-28 0	2028-29 0	2029-30 3,855	FUTURE 1,155	TOTAL 5,010
Waste Disposal Operating Fund	0	0	0	0	0	0	0	480	480
TOTAL REVENUES:	0	0	0	0	0	0	3,855	1,635	5,490
EXPENDITURE SCHEDULE:	PRIOR	2024-25	2025-26	2026-27	2027-28	2028-29	2029-30	FUTURE	TOTAL
Infrastructure Improvements	0	0	0	0	0	0	100	150	250
Major Machinery and Equipment	0	0	0	0	0	0	3,600	1,400	5,000
Planning and Design	0	0	0	0	0	0	155	85	240
TOTAL EXPENDITURES:	0	0	0	0	0	0	3,855	1,635	5,490

DISPOSAL FACILITY INFRASTRUCTURE IMPROVEMENTS (FUTURE PROJECTS) - SOUTH DADE LANDFILL PROGRAM #: 2000003365

DESCRIPTION: Perform structural and electrical repairs to certify building occupancy for 40/50 Year Building Recertification

(1981) as per Section 8-11 (f) of the Miami-Dade County Code; renovate restrooms and complete various

 $other\ infrastructure\ improvements$

LOCATION: 23707 SW 97 Ave District Located: 8

REVENUE SCHEDULE: Future Solid Waste Disp. Notes/Bonds	PRIOR 0	2024-25 0	2025-26 0	2026-27 0	2027-28 0	2028-29 0	2029-30 0	FUTURE 4,196	TOTAL 4,196
Waste Disposal Operating Fund	0	0	0	0	0	0	0	576	576
TOTAL REVENUES:	0	0	0	0	0	0	0	4,772	4,772
EXPENDITURE SCHEDULE:	PRIOR	2024-25	2025-26	2026-27	2027-28	2028-29	2029-30	FUTURE	TOTAL
Infrastructure Improvements	0	0	0	0	0	0	0	3,465	3,465
Planning and Design	0	0	0	0	0	0	0	938	938
Project Contingency	0	0	0	0	0	0	0	369	369
TOTAL EXPENDITURES:	0	0	0	0	0	0	0	4,772	4,772

DISPOSAL FACILITY INFRASTRUCTURE IMPROVEMENTS (FUTURE PROJECTS) - SOUTH DADE LANDFILL (ACCESS ROAD)

PROGRAM #: 2000003366

DESCRIPTION: Improve access road to the South Dade Landfill and perform various other future infrastructure

improvements

LOCATION: 24000 SW 97 Ave District Located: 8

Unincorporated Miami-Dade County District(s) Served: Countywide

REVENUE SCHEDULE: Future Solid Waste Disp. Notes/Bonds	PRIOR 0	2024-25 0	2025-26 0	2026-27 0	2027-28 0	2028-29 0	2029-30 0	FUTURE 2,881	TOTAL 2,881
TOTAL REVENUES:	0	0	0	0	0	0	0	2,881	2,881
EXPENDITURE SCHEDULE:	PRIOR	2024-25	2025-26	2026-27	2027-28	2028-29	2029-30	FUTURE	TOTAL
Infrastructure Improvements	0	0	0	0	0	0	0	1,881	1,881
Planning and Design	0	0	0	0	0	0	0	820	820
Project Contingency	0	0	0	0	0	0	0	180	180
TOTAL EXPENDITURES:	0	0	0	0	0	0	0	2,881	2,881

DISPOSAL FACILITY INFRASTRUCTURE IMPROVEMENTS (FUTURE PROJECTS) - SOUTH DADE LANDFILL (SCALEHOUSE) PROGRAM #: 2000003368

DESCRIPTION: Install cameras and canopies over scales; replace scales, upgrade restrooms and perform various other

infrastructure improvements and general office repairs

LOCATION: 24000 SW 97 Ave District Located: 8

REVENUE SCHEDULE: Waste Disposal Operating Fund	PRIOR 0	2024-25 0	2025-26 0	2026-27 0	2027-28 0	2028-29 0	2029-30 0	FUTURE 938	TOTAL 938
TOTAL REVENUES:	0	0	0	0	0	0	0	938	938
EXPENDITURE SCHEDULE:	PRIOR	2024-25	2025-26	2026-27	2027-28	2028-29	2029-30	FUTURE	TOTAL
Infrastructure Improvements	0	0	0	0	0	0	0	175	175
Major Machinery and Equipment	0	0	0	0	0	0	0	700	700
Planning and Design	0	0	0	0	0	0	0	48	48
Project Contingency	0	0	0	0	0	0	0	15	15
TOTAL EXPENDITURES:	0	0	0	0	0	0	0	938	938

DISPOSAL FACILITY INFRASTRUCTURE IMPROVEMENTS (FUTURE PROJECTS) - WEST TRANSER STATION PROGRAM #: 2000003370

DESCRIPTION: Replace scales, barrier arms, grizzlies and repair tipping floor, push walls, and ramp and provide various other

infrastructure improvements

LOCATION: 2900 SW 72 Ave District Located: 6

Unincorporated Miami-Dade County District(s) Served: Countywide

REVENUE SCHEDULE: Future Solid Waste Disp. Notes/Bonds	PRIOR 0	2024-25 0	2025-26 0	2026-27 0	2027-28 0	2028-29 0	2029-30 0	FUTURE 6,076	TOTAL 6,076
TOTAL REVENUES:	0	0	0	0	0	0	0	6,076	6,076
EXPENDITURE SCHEDULE:	PRIOR	2024-25	2025-26	2026-27	2027-28	2028-29	2029-30	FUTURE	TOTAL
Infrastructure Improvements	0	0	0	0	0	0	0	4,150	4,150
Major Machinery and Equipment	0	0	0	0	0	0	0	720	720
Planning and Design	0	0	0	0	0	0	0	769	769
Project Contingency	0	0	0	0	0	0	0	437	437
TOTAL EXPENDITURES:	0	0	0	0	0	0	0	6,076	6,076

DISPOSAL FACILITY INFRASTRUCTURE IMPROVEMENTS (FUTURE PROJECTS) - WEST TRANSFER STATION (BUILDING UPGRADE) PROGRAM #:

DESCRIPTION: Perform structural and electrical repairs to certify building occupancy for 40/50 Year Building Recertification

as per Section 8-11 (f) of the Miami-Dade County Code; perform electrical upgrades and roofing repairs to the administrative building, install canopies over scales and scale house; provide employee breakroom and

2000003375

 $restroom\ and\ complete\ various\ other\ infrastructure\ improvements$

LOCATION: 2900 SW 72 Ave District Located: 6

REVENUE SCHEDULE:	PRIOR	2024-25	2025-26	2026-27	2027-28	2028-29	2029-30	FUTURE	TOTAL
Waste Disposal Operating Fund	0	0	0	0	0	0	0	2,449	2,449
TOTAL REVENUES:	0	0	0	0	0	0	0	2,449	2,449
EXPENDITURE SCHEDULE:	PRIOR	2024-25	2025-26	2026-27	2027-28	2028-29	2029-30	FUTURE	TOTAL
Infrastructure Improvements	0	0	0	0	0	0	0	1,911	1,911
Planning and Design	0	0	0	0	0	0	0	317	317
Project Contingency	0	0	0	0	0	0	0	221	221
TOTAL EXPENDITURES:	0	0	0	0	0	0	0	2,449	2,449

DISPOSAL FACILITY INFRASTRUCTURE IMPROVEMENTS (FUTURE PROJECTS) - WEST TRANSFER STATION (EQUIPMENT)

PROGRAM #: 2000003956

DESCRIPTION: Replace scales, barrier arms, compactors and grizzles, odor control systems, leachate pumps and control

panels, fiber optics and telephone systems, and other infrastructure improvements at the West Transfer

Station

LOCATION: 1150 NW 20 St District Located:

Unincorporated Miami-Dade County District(s) Served: Countywide

REVENUE SCHEDULE: Future Solid Waste Disp. Notes/Bonds	PRIOR 0	2024-25 0	2025-26 0	2026-27 0	2027-28 0	2028-29 0	2029-30 0	FUTURE 2,220	TOTAL 2,220
TOTAL REVENUES:	0	0	0	0	0	0	0	2,220	2,220
EXPENDITURE SCHEDULE:	PRIOR	2024-25	2025-26	2026-27	2027-28	2028-29	2029-30	FUTURE	TOTAL
Infrastructure Improvements	0	0	0	0	0	0	0	100	100
Major Machinery and Equipment	0	0	0	0	0	0	0	2,000	2,000
Planning and Design	0	0	0	0	0	0	0	120	120
TOTAL EXPENDITURES:	0	0	0	0	0	0	0	2,220	2,220

DISPOSAL FACILITY INFRASTRUCTURE IMPROVEMENTS (FUTURE PROJECTS): CENTRAL TRANSFER STATION (EQUIPMENT)

PROGRAM #: 2000003955

DESCRIPTION: Rebuild compactors; replace scales, barrier arms, odor control systems and other equipment at the Central

Transfer Station

LOCATION: 1150 NW 20 St District Located: 3

REVENUE SCHEDULE:	PRIOR	2024-25	2025-26	2026-27	2027-28	2028-29	2029-30	FUTURE	TOTAL
Future Solid Waste Disp. Notes/Bonds	0	0	0	0	0	0	0	12,823	12,823
Waste Disposal Operating Fund	0	0	0	0	0	1,500	700	0	2,200
TOTAL REVENUES:	0	0	0	0	0	1,500	700	12,823	15,023
EXPENDITURE SCHEDULE:	PRIOR	2024-25	2025-26	2026-27	2027-28	2028-29	2029-30	FUTURE	TOTAL
Infrastructure Improvements	0	0	0	0	0	1,500	700	7,554	9,754
Major Machinery and Equipment	0	0	0	0	0	0	0	4,730	4,730
Planning and Design	0	0	0	0	0	0	0	60	60
Project Contingency	0	0	0	0	0	0	0	479	479
TOTAL EXPENDITURES:	0	0	0	0	0	1.500	700	12.823	15.023

DISPOSAL FACILITY INFRASTRUCTURE IMPROVEMENTS - 58 STREET HOME CHEMICAL COLLECTION CENTER (NEW FACILITY) PROGRAM #: 507960

69

DESCRIPTION: Construct a new Home Chemical Collection (HC2) Center; provide drainage improvements to address

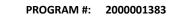
ongoing flooding; improve vehicular flow to include resurfacing and striping

LOCATION: 8701 NW 58 St District Located: 12

Unincorporated Miami-Dade County District(s) Served: Countywide

REVENUE SCHEDULE:	PRIOR	2024-25	2025-26	2026-27	2027-28	2028-29	2029-30	FUTURE	TOTAL
Waste Disposal Operating Fund	1,287	2,884	584	0	0	0	0	0	4,755
TOTAL REVENUES:	1,287	2,884	584	0	0	0	0	0	4,755
EXPENDITURE SCHEDULE:	PRIOR	2024-25	2025-26	2026-27	2027-28	2028-29	2029-30	FUTURE	TOTAL
Infrastructure Improvements	932	2,500	500	0	0	0	0	0	3,932
Planning and Design	333	134	34	0	0	0	0	0	501
Project Contingency	22	250	50	0	0	0	0	0	322
TOTAL EXPENDITURES:	1,287	2,884	584	0	0	0	0	0	4,755

DISPOSAL FACILITY INFRASTRUCTURE IMPROVEMENTS - 58 STREET LANDFILL (ACCESS ROAD)





DESCRIPTION: Improve access road to the 58 Street Landfill and perform various other infrastructure improvements

LOCATION: 8701 NW 58 St District Located: 12

REVENUE SCHEDULE:	PRIOR	2024-25	2025-26	2026-27	2027-28	2028-29	2029-30	FUTURE	TOTAL
Waste Disposal Operating Fund	0	0	0	0	0	0	0	202	202
waste bisposai operating rana								202	202
TOTAL REVENUES:	0	0	0	0	0	0	0	202	202
EXPENDITURE SCHEDULE:	PRIOR	2024-25	2025-26	2026-27	2027-28	2028-29	2029-30	FUTURE	TOTAL
Infrastructure Improvements	0	0	0	0	0	0	0	150	150
Planning and Design	0	0	0	0	0	0	0	34	34
Project Contingency	0	0	0	0	0	0	0	18	18
TOTAL EXPENDITURES:	0	0	0	0	0	0	0	202	202

DISPOSAL FACILITY INFRASTRUCTURE IMPROVEMENTS - CENTRAL TRANSFER STATION PROGRAM #: 2000001373

DESCRIPTION: Perform improvements at the Central Transfer Station to include asphalting of access roads, entrance signs,

upgrade of storm-water management system, visual barriers, exterior painting of buildings and various other

infrastructure improvements

LOCATION: 1150 NW 20 St District Located: 3

City of Miami District(s) Served: Countywide

REVENUE SCHEDULE: Waste Disposal Operating Fund	PRIOR 591	2024-25 100	2025-26 0	2026-27 0	2027-28 0	2028-29 0	2029-30 0	FUTURE 0	TOTAL 691
TOTAL REVENUES:	591	100	0	0	0	0	0	0	691
EXPENDITURE SCHEDULE:	PRIOR	2024-25	2025-26	2026-27	2027-28	2028-29	2029-30	FUTURE	TOTAL
Infrastructure Improvements	430	100	0	0	0	0	0	0	530
Planning and Design	101	0	0	0	0	0	0	0	101
Project Contingency	60	0	0	0	0	0	0	0	60
TOTAL EXPENDITURES:	591	100	0	0	0	0	0	0	691

DISPOSAL FACILITY INFRASTRUCTURE IMPROVEMENTS - CENTRAL TRANSFER STATION (BUILDING UPGRADE) PROGRAM #: 2000001352

DESCRIPTION: Perform structural and electrical repairs to certify building occupancy for 40/50 Year Building Recertification

(1981) as per Section 8-11 (f) of the Miami-Dade County Code; perform electrical upgrades, complete roofing repairs to administration offices, provide canopies over scales and complete various other infrastructure

improvements

LOCATION: 1150 NW 20 St District Located: 3

City of Miami District(s) Served: Countywide

REVENUE SCHEDULE: Waste Disposal Operating Fund	PRIOR 467	2024-25 603	2025-26 200	2026-27 0	2027-28 0	2028-29 0	2029-30 0	FUTURE 0	TOTAL 1,270
TOTAL REVENUES:	467	603	200	0	0	0	0	0	1,270
EXPENDITURE SCHEDULE:	PRIOR	2024-25	2025-26	2026-27	2027-28	2028-29	2029-30	FUTURE	TOTAL
Infrastructure Improvements	320	500	200	0	0	0	0	0	1,020
Planning and Design	147	33	0	0	0	0	0	0	180
Project Contingency	0	70	0	0	0	0	0	0	70
TOTAL EXPENDITURES:	467	603	200	0	0	0	0	0	1,270

DISPOSAL FACILITY INFRASTRUCTURE IMPROVEMENTS - CENTRAL TRANSFER STATION (EQUIPMENT)

PROGRAM #: 2000001349

DESCRIPTION: Replace scales, barrier arms, compactors, odor control systems, leachate pumps, control panels, fiber optics,

and telephone systems and provide various other infrastructure improvements

LOCATION: 1150 NW 20 St District Located: 3

City of Miami District(s) Served: Countywide

REVENUE SCHEDULE:	PRIOR	2024-25	2025-26	2026-27	2027-28	2028-29	2029-30	FUTURE	TOTAL
Disposal Operating Maintenance	0	62	0	0	0	0	0	0	62
Waste Disposal Operating Fund	1,500	700	10	355	0	0	0	0	2,565
TOTAL REVENUES:	1,500	762	10	355	0	0	0	0	2,627
EXPENDITURE SCHEDULE:	PRIOR	2024-25	2025-26	2026-27	2027-28	2028-29	2029-30	FUTURE	TOTAL
Infrastructure Improvements	1,500	700	0	20	0	0	0	0	2,220
Major Machinery and Equipment	0	50	0	300	0	0	0	0	350
Permitting	0	1	0	0	0	0	0	0	1
Planning and Design	0	11	0	15	0	0	0	0	26
Project Contingency	0	0	10	20	0	0	0	0	30
TOTAL EXPENDITURES:	1,500	762	10	355	0	0	0	0	2,627

DISPOSAL FACILITY INFRASTRUCTURE IMPROVEMENTS - CENTRAL TRANSFER STATION (TIP FLOOR) PROGRAM #: 2000001378

DESCRIPTION: Retrofit tip floor and push walls at the Central Transfer Station every five years and provide various other

infrastructure improvements

LOCATION: 1150 NW 20 St District Located: 3

City of Miami District(s) Served: Countywide

REVENUE SCHEDULE:	PRIOR	2024-25	2025-26	2026-27	2027-28	2028-29	2029-30	FUTURE	TOTAL
Waste Disposal Operating Fund	0	0	0	1,591	0	0	0	0	1,591
TOTAL REVENUES:	0	0	0	1,591	0	0	0	0	1,591
EXPENDITURE SCHEDULE:	PRIOR	2024-25	2025-26	2026-27	2027-28	2028-29	2029-30	FUTURE	TOTAL
Infrastructure Improvements	0	0	0	1,300	0	0	0	0	1,300
Permitting	0	0	0	5	0	0	0	0	5
Planning and Design	0	0	0	146	0	0	0	0	146
Project Contingency	0	0	0	140	0	0	0	0	140
TOTAL EXPENDITURES:	0	0	0	1,591	0	0	0	0	1,591

DISPOSAL FACILITY INFRASTRUCTURE IMPROVEMENTS - GENERATORS

PROGRAM #: 509270

DESCRIPTION: Install five new emergency generators at the South Dade and North Dade Landfills, Northeast Transfer

Stations and NW 58th Street facilities and provide various other infrastructure improvements

LOCATION: Various Sites District Located: Taxing District

Throughout Miami-Dade County District(s) Served: Countywide

REVENUE SCHEDULE: Waste Disposal Operating Fund	PRIOR 226	2024-25 196	2025-26 246	2026-27 0	2027-28 0	2028-29 0	2029-30 0	FUTURE 0	TOTAL 668
TOTAL REVENUES:	226	196	246	0	0	0	0	0	668
EXPENDITURE SCHEDULE:	PRIOR	2024-25	2025-26	2026-27	2027-28	2028-29	2029-30	FUTURE	TOTAL
Infrastructure Improvements	150	130	170	0	0	0	0	0	450
Permitting	0	2	3	0	0	0	0	0	5
Planning and Design	55	46	52	0	0	0	0	0	153
Project Contingency	21	18	21	0	0	0	0	0	60
TOTAL EXPENDITURES:	226	196	246	0	0	0	0	0	668

DISPOSAL FACILITY INFRASTRUCTURE IMPROVEMENTS - NORTH DADE LANDFILL PROGRAM #: 2000001393

DESCRIPTION: Provide various infrastructure improvements as necessary to the North Dade Landfill administrative building

LOCATION: 21500 NW 47 Ave District Located: 1

REVENUE SCHEDULE:	PRIOR	2024-25	2025-26	2026-27	2027-28	2028-29	2029-30	FUTURE	TOTAL
Waste Disposal Operating Fund	295	185	0	0	0	0	0	0	480
TOTAL REVENUES:	295	185	0	0	0	0	0	0	480
EXPENDITURE SCHEDULE:	PRIOR	2024-25	2025-26	2026-27	2027-28	2028-29	2029-30	FUTURE	TOTAL
Infrastructure Improvements	215	0	0	0	0	0	0	0	215
Permitting	0	15	0	0	0	0	0	0	15
Planning and Design	58	150	0	0	0	0	0	0	208
Project Contingency	22	20	0	0	0	0	0	0	42
TOTAL EXPENDITURES:	295	185	0	0	0	0	0	0	480

PROGRAM #: 2000001382

2000001374

DISPOSAL FACILITY INFRASTRUCTURE IMPROVEMENTS - NORTH DADE LANDFILL (ACCESS ROAD)

DESCRIPTION: Improve access road to the North Dade Landfill and perform various other infrastructure improvements

LOCATION: amprove access road to the North Dade Landin and periodin various other improvements

LOCATION: 21500 NW 47 Ave District Located: 1

Unincorporated Miami-Dade County District(s) Served: Countywide

REVENUE SCHEDULE: Waste Disposal Operating Fund	PRIOR 0	2024-25 0	2025-26 346	2026-27 0	2027-28 0	2028-29 0	2029-30 0	FUTURE 0	TOTAL 346
TOTAL REVENUES:	0	0	346	0	0	0	0	0	346
EXPENDITURE SCHEDULE:	PRIOR	2024-25	2025-26	2026-27	2027-28	2028-29	2029-30	FUTURE	TOTAL
Infrastructure Improvements	0	0	250	0	0	0	0	0	250
Permitting	0	0	5	0	0	0	0	0	5
Planning and Design	0	0	66	0	0	0	0	0	66
Project Contingency	0	0	25	0	0	0	0	0	25
TOTAL EXPENDITURES:	0	0	346	0	0	0	0	0	346

DISPOSAL FACILITY INFRASTRUCTURE IMPROVEMENTS - NORTHEAST TRANSFER STATION PROGRAM #:

DESCRIPTION: Provide various improvements to include asphalting of access roads, upgrading the storm-water

 $management\ system,\ removing\ visual\ barriers,\ updating\ entrance\ signs,\ exterior\ painting\ of\ buildings\ and$

various other infrastructure improvements

LOCATION: 18701 NE 6 Ave District Located:

REVENUE SCHEDULE:	PRIOR	2024-25	2025-26	2026-27	2027-28	2028-29	2029-30	FUTURE	TOTAL
Resilient Florida Grant Program	58	193	0	0	0	0	0	0	251
Waste Disposal Operating Fund	269	1,366	682	0	0	0	0	0	2,317
TOTAL REVENUES:	327	1,559	682	0	0	0	0	0	2,568
EXPENDITURE SCHEDULE:	PRIOR	2024-25	2025-26	2026-27	2027-28	2028-29	2029-30	FUTURE	TOTAL
Infrastructure Improvements	0	1,180	610	0	0	0	0	0	1,790
Planning and Design	300	240	12	0	0	0	0	0	552
Project Contingency	27	139	60	0	0	0	0	0	226
TOTAL EXPENDITURES:	327	1,559	682	0	0	0	0	0	2,568

DISPOSAL FACILITY INFRASTRUCTURE IMPROVEMENTS - NORTHEAST TRANSFER STATION (BUILDING UPGRADE)

PROGRAM #: 2000001353

DESCRIPTION: Perform structural and electrical repairs to certify building occupancy for 40/50 Year Building Recertification

as per Section 8-11 (f) of the Miami-Dade County Code; perform infrastructure improvements to include electrical upgrades, roofing repairs to the administrative offices, canopies over scales and various other

infrastructure improvements

LOCATION: 18701 NE 6 Ave District Located: 1

Unincorporated Miami-Dade County District(s) Served: Countywide

REVENUE SCHEDULE: Waste Disposal Operating Fund	PRIOR 2,109	2024-25 1,290	2025-26 100	2026-27 250	2027-28 1,180	2028-29 0	2029-30 0	FUTURE 0	TOTAL 4,929
TOTAL REVENUES:	2,109	1,290	100	250	1,180	0	0	0	4,929
EXPENDITURE SCHEDULE:	PRIOR	2024-25	2025-26	2026-27	2027-28	2028-29	2029-30	FUTURE	TOTAL
Infrastructure Improvements	1,700	1,200	100	0	1,000	0	0	0	4,000
Planning and Design	231	10	0	250	60	0	0	0	551
Project Contingency	178	80	0	0	120	0	0	0	378
TOTAL EXPENDITURES:	2,109	1,290	100	250	1,180	0	0	0	4,929

DISPOSAL FACILITY INFRASTRUCTURE IMPROVEMENTS - NORTHEAST TRANSFER STATION (EQUIPMENT) PROGRAM #: 2000001350

DESCRIPTION: Replace scales, barrier arms, compactors and grizzles, odor control systems, leachate pumps and control

panels, fiber optics, and telephone systems and provide various other infrastructure improvements at the $\frac{1}{2}$

Northeast Transfer Station

LOCATION: 18701 NE 6 Ave District Located: 1

REVENUE SCHEDULE:	PRIOR	2024-25	2025-26	2026-27	2027-28	2028-29	2029-30	FUTURE	TOTAL
Waste Disposal Operating Fund	1,158	633	285	0	0	0	0	0	2,076
TOTAL REVENUES:	1,158	633	285	0	0	0	0	0	2,076
EXPENDITURE SCHEDULE:	PRIOR	2024-25	2025-26	2026-27	2027-28	2028-29	2029-30	FUTURE	TOTAL
Infrastructure Improvements	883	375	25	0	0	0	0	0	1,283
Major Machinery and Equipment	250	250	250	0	0	0	0	0	750
Permitting	5	5	0	0	0	0	0	0	10
Planning and Design	20	3	10	0	0	0	0	0	33
TOTAL EXPENDITURES:	1,158	633	285	0	0	0	0	0	2,076

DISPOSAL FACILITY INFRASTRUCTURE IMPROVEMENTS - NORTHEAST TRANSFER STATION (TIPPING FLOOR)

PROGRAM #: 2000001384

DESCRIPTION: Retrofit tip floor, surge pit and ramp every five years and perform various other infrastructure improvements

LOCATION: 18701 NE 6 Ave District Located:

Unincorporated Miami-Dade County District(s) Served: Countywide

REVENUE SCHEDULE:	PRIOR	2024-25	2025-26	2026-27	2027-28	2028-29	2029-30	FUTURE	TOTAL
Waste Disposal Operating Fund	0	0	372	0	0	0	724	0	1,096
TOTAL REVENUES:	0	0	372	0	0	0	724	0	1,096
EXPENDITURE SCHEDULE:	PRIOR	2024-25	2025-26	2026-27	2027-28	2028-29	2029-30	FUTURE	TOTAL
Infrastructure Improvements	0	0	300	0	0	0	500	0	800
Permitting	0	0	5	0	0	0	0	0	5
Planning and Design	0	0	67	0	0	0	159	0	226
Project Contingency	0	0	0	0	0	0	65	0	65
TOTAL EXPENDITURES:	0	0	372	0	0	0	724	0	1,096

DISPOSAL FACILITY INFRASTRUCTURE IMPROVEMENTS - RESOURCES RECOVERY PROGRAM #: 508640

DESCRIPTION: Provide for the demolition and ground restoration of the Waste to Energy facility that is no longer

operational

LOCATION: 6990 NW 97 Ave District Located: 12

Doral District(s) Served: Countywide

REVENUE SCHEDULE:	PRIOR	2024-25	2025-26	2026-27	2027-28	2028-29	2029-30	FUTURE	TOTAL
Waste Disposal Operating Fund	1,010	17,000	3,000	0	0	0	0	0	21,010
TOTAL REVENUES:	1,010	17,000	3,000	0	0	0	0	0	21,010
EXPENDITURE SCHEDULE:	PRIOR	2024-25	2025-26	2026-27	2027-28	2028-29	2029-30	FUTURE	TOTAL
Infrastructure Improvements	0	17,000	3,000	0	0	0	0	0	20,000
Planning and Design	1,010	0	0	0	0	0	0	0	1,010
TOTAL EXPENDITURES:	1,010	17,000	3,000	0	0	0	0	0	21,010

DISPOSAL FACILITY INFRASTRUCTURE IMPROVEMENTS - SOUTH DADE LANDFILL PROGRAM #: 2000001392

DESCRIPTION: Perform structural and electrical repairs to certify building occupancy for 40/50 Year Building Recertification

(1981) as per Section 8-11 (f) of the Miami-Dade County Code; renovate restrooms and provide various other

infrastructure improvements

LOCATION: 23707 SW 97 Ave District Located: 8

Unincorporated Miami-Dade County District(s) Served: Countywide

REVENUE SCHEDULE: Waste Disposal Operating Fund	PRIOR 1,083	2024-25 2,101	2025-26 20	2026-27 0	2027-28 0	2028-29 0	2029-30 0	FUTURE 0	TOTAL 3,204
TOTAL REVENUES:	1,083	2,101	20	0	0	0	0	0	3,204
EXPENDITURE SCHEDULE:	PRIOR	2024-25	2025-26	2026-27	2027-28	2028-29	2029-30	FUTURE	TOTAL
Infrastructure Improvements	537	1,871	10	0	0	0	0	0	2,418
Planning and Design	492	83	0	0	0	0	0	0	575
Project Contingency	54	147	10	0	0	0	0	0	211
TOTAL EXPENDITURES:	1,083	2,101	20	0	0	0	0	0	3,204

DISPOSAL FACILITY INFRASTRUCTURE IMPROVEMENTS - SOUTH DADE LANDFILL (ACCESS ROAD)

PROGRAM #: 2000001379

DESCRIPTION: Improve access road to the South Dade Landfill and perform various other future infrastructure

improvements

LOCATION: 24000 SW 97 Ave District Located: 8

REVENUE SCHEDULE:	PRIOR	2024-25	2025-26	2026-27	2027-28	2028-29	2029-30	FUTURE	TOTAL
Resilient Florida Grant Program	450	250	50	0	0	0	0	0	750
Waste Disposal Operating Fund	372	212	150	0	0	0	0	0	734
TOTAL REVENUES:	822	462	200	0	0	0	0	0	1,484
EXPENDITURE SCHEDULE:	PRIOR	2024-25	2025-26	2026-27	2027-28	2028-29	2029-30	FUTURE	TOTAL
EXPENDITURE SCHEDULE: Infrastructure Improvements	PRIOR 500	2024-25 400	2025-26 200	2026-27 0	2027-28 0	2028-29 0	2029-30 0	FUTURE 0	TOTAL 1,100
						2028-29 0 0	2029-30 0 0	FUTURE 0 0	

DISPOSAL FACILITY INFRASTRUCTURE IMPROVEMENTS - SOUTH DADE LANDFILL (TIP FLOOR)

PROGRAM #: 2000000629

DESCRIPTION: Perform improvements to the facility to include tipping floor restoration and expansion, replacement of fire

suppression system, roof repairs, and electrical upgrades and provide various other infrastructure

improvements

LOCATION: 24000 SW 97 Ave District Located:

Unincorporated Miami-Dade County District(s) Served: Countywide

REVENUE SCHEDULE: Waste Disposal Operating Fund	PRIOR 768	2024-25 2,710	2025-26 0	2026-27 0	2027-28 0	2028-29 0	2029-30 0	FUTURE 0	TOTAL 3,478
TOTAL REVENUES:	768	2,710	0	0	0	0	0	0	3,478
EXPENDITURE SCHEDULE:	PRIOR	2024-25	2025-26	2026-27	2027-28	2028-29	2029-30	FUTURE	TOTAL
Infrastructure Improvements	500	2,500	0	0	0	0	0	0	3,000
Planning and Design	218	10	0	0	0	0	0	0	228
Project Contingency	50	200	0	0	0	0	0	0	250
TOTAL EXPENDITURES:	768	2.710	0	0	0	0	0	0	3.478

DISPOSAL FACILITY INFRASTRUCTURE IMPROVEMENTS - WEST TRANSFER STATION PROGRAM #: 2000001372

DESCRIPTION: Provide improvements to include asphalting of access roads, entrance signs, upgrade of storm-water

management system, visual barriers, exterior painting of buildings and various other infrastructure

improvements

LOCATION: 2900 SW 72 Ave District Located: 6

Coral Gables District(s) Served: Countywide

REVENUE SCHEDULE:	PRIOR	2024-25	2025-26	2026-27	2027-28	2028-29	2029-30	FUTURE	TOTAL
Waste Disposal Operating Fund	0	120	551	1,124	0	0	0	0	1,795
TOTAL REVENUES:	0	120	551	1,124	0	0	0	0	1,795
EXPENDITURE SCHEDULE:	PRIOR	2024-25	2025-26	2026-27	2027-28	2028-29	2029-30	FUTURE	TOTAL
Infrastructure Improvements	0	0	300	990	0	0	0	0	1,290
Planning and Design	0	110	221	25	0	0	0	0	356
Project Contingency	0	10	30	109	0	0	0	0	149
TOTAL EXPENDITURES:	0	120	551	1.124	0	0	0	0	1.795

DISPOSAL FACILITY INFRASTRUCTURE IMPROVEMENTS - WEST TRANSFER STATION (BUILDING UPGRADE)

PROGRAM #: 2000001351

DESCRIPTION: Perform structural and electrical repairs to certify building occupancy for 40/50 Year Building Recertification

as per Section 8-11 (f) of the Miami-Dade County Code; perform electrical upgrades, roofing repairs to the administrative building, install canopies over scales and scale house; provide employee breakroom, restroom

and various other infrastructure improvements

LOCATION: 2900 SW 72 Ave District Located: 6

Coral Gables District(s) Served: Countywide

REVENUE SCHEDULE:	PRIOR	2024-25	2025-26	2026-27	2027-28	2028-29	2029-30	FUTURE	TOTAL
Resilient Florida Grant Program	50	175	0	0	0	0	0	0	225
Waste Disposal Operating Fund	1,388	768	816	0	0	0	0	0	2,972
TOTAL REVENUES:	1,438	943	816	0	0	0	0	0	3,197
EXPENDITURE SCHEDULE:	PRIOR	2024-25	2025-26	2026-27	2027-28	2028-29	2029-30	FUTURE	TOTAL
Infrastructure Improvements	1,194	750	800	0	0	0	0	0	2,744
Planning and Design	175	135	16	0	0	0	0	0	326
Project Contingency	69	58	0	0	0	0	0	0	127
TOTAL EXPENDITURES:	1,438	943	816	0	0	0	0	0	3,197

DISPOSAL FACILITY INFRASTRUCTURE IMPROVEMENTS - WEST TRANSFER STATION (EQUIPMENT) PROGRAM #: 2000001348

DESCRIPTION: Replace scales, barrier arms, grizzlies, odor control systems, leachate pumps and control panels, fiber optics,

telephone systems and provide various other infrastructure improvements

LOCATION: 2900 SW 72 Ave District Located: 6

REVENUE SCHEDULE:	PRIOR	2024-25	2025-26	2026-27	2027-28	2028-29	2029-30	FUTURE	TOTAL
Disposal Operating Maintenance	0	79	0	0	0	0	0	0	79
Waste Disposal Operating Fund	360	360	0	0	0	0	0	0	720
TOTAL REVENUES:	360	439	0	0	0	0	0	0	799
EXPENDITURE SCHEDULE:	PRIOR	2024-25	2025-26	2026-27	2027-28	2028-29	2029-30	FUTURE	TOTAL
Infrastructure Improvements	50	100	0	0	0	0	0	0	150
Major Machinery and Equipment	300	300	0	0	0	0	0	0	600
Permitting	5	5	0	0	0	0	0	0	10
Planning and Design	5	19	0	0	0	0	0	0	24
Project Contingency	0	15	0	0	0	0	0	0	15
TOTAL EXPENDITURES:	360	439	0	0	0	0	0	0	799

ENVIRONMENTAL IMPROVEMENTS (FUTURE PROJECT) - REPLACE GROUND WATER WELL PUMPS (RESOURCES RECOVERY ASH LANDFILL)

PROGRAM #: 2000003372

67

DESCRIPTION: Install groundwater monitoring well pumps and other equipment at the Resources Recovery Ash Landfill to

perform Florida Department of Environmental Protection Agency and United States Environmental

Protection Agency sampling

LOCATION: 6990 NW 97 Ave

District Located: 12

Unincorporated Miami-Dade County District(s) Served: Countywide

REVENUE SCHEDULE:	PRIOR	2024-25	2025-26	2026-27	2027-28	2028-29	2029-30	FUTURE	TOTAL
Waste Disposal Operating Fund	0	0	0	0	0	0	0	144	144
TOTAL REVENUES:	0	0	0	0	0	0	0	144	144
EXPENDITURE SCHEDULE:	PRIOR	2024-25	2025-26	2026-27	2027-28	2028-29	2029-30	FUTURE	TOTAL
Infrastructure Improvements	0	0	0	0	0	0	0	36	36
Major Machinery and Equipment	0	0	0	0	0	0	0	108	108
TOTAL EXPENDITURES:	0	0	0	0	0	0	0	144	144

ENVIRONMENTAL IMPROVEMENTS (FUTURE PROJECT) - SOUTH DADE LANDFILL (GAS COLLECTION AND CONTROL SYSTEM)

PROGRAM #: 2000003373



DESCRIPTION: Design and construct a landfill gas collection system at the South Dade Landfill to control odor and air

emissions issues per Florida Department of Environmental Protection regulations

LOCATION: 24000 SW 97 Ave District Located: 8

REVENUE SCHEDULE:	PRIOR	2024-25	2025-26	2026-27	2027-28	2028-29	2029-30	FUTURE	TOTAL
Waste Disposal Operating Fund	0	0	0	0	0	0	0	2,690	2,690
TOTAL REVENUES:	0	0	0	0	0	0	0	2,690	2,690
EXPENDITURE SCHEDULE:	PRIOR	2024-25	2025-26	2026-27	2027-28	2028-29	2029-30	FUTURE	TOTAL
Infrastructure Improvements	0	0	0	0	0	0	0	2,050	2,050
Planning and Design	0	0	0	0	0	0	0	515	515
Project Contingency	0	0	0	0	0	0	0	125	125
TOTAL EXPENDITURES:	0	0	0	0	0	0	0	2.690	2.690

ENVIRONMENTAL IMPROVEMENTS (FUTURE PROJECTS) - NORTH DADE LANDFILL (GROUNDWATER AND MONITORING WELLS)

PROGRAM #: 2000003371

PROGRAM #:

2000003374



DESCRIPTION: Install groundwater remediation system, monitoring well pumps and other equipment at the North Dade

Landfill to perform Florida Department of Environmental Protection Agency and United States Environmental

Protection Agency sampling

LOCATION: 21500 NW 47 Ave District Located:

Unincorporated Miami-Dade County District(s) Served: Countywide

REVENUE SCHEDULE: Waste Disposal Operating Fund	PRIOR 0	2024-25 0	2025-26 0	2026-27 0	2027-28 0	2028-29 0	2029-30 0	FUTURE 192	TOTAL 192
TOTAL REVENUES:	0	0	0	0	0	0	0	192	192
EXPENDITURE SCHEDULE:	PRIOR	2024-25	2025-26	2026-27	2027-28	2028-29	2029-30	FUTURE	TOTAL
Infrastructure Improvements	0	0	0	0	0	0	0	48	48
Major Machinery and Equipment	0	0	0	0	0	0	0	144	144
TOTAL EXPENDITURES:	0	0	0	0	0	0	0	192	192

ENVIRONMENTAL IMPROVEMENTS (FUTURE PROJECTS) - SOUTH DADE LANDFILL (SBR SYSTEM)

DESCRIPTION: Provide various future capital improvements to the Sequence Batch Reactor (SBR) at South Dade Landfill for

continued treatment of leachate and perform various other infrastructure improvements

LOCATION: 24000 SW 97 Ave District Located: 8

REVENUE SCHEDULE:	PRIOR	2024-25	2025-26	2026-27	2027-28	2028-29	2029-30	FUTURE	TOTAL
Waste Disposal Operating Fund	0	0	0	0	0	0	0	1,807	1,807
TOTAL REVENUES:	0	0	0	0	0	0	0	1,807	1,807
EXPENDITURE SCHEDULE:	PRIOR	2024-25	2025-26	2026-27	2027-28	2028-29	2029-30	FUTURE	TOTAL
Infrastructure Improvements	0	0	0	0	0	0	0	1,520	1,520
Planning and Design	0	0	0	0	0	0	0	130	130
Project Contingency	0	0	0	0	0	0	0	157	157
TOTAL EXPENDITURES:	0	0	0	0	0	0	0	1,807	1,807

ENVIRONMENTAL IMPROVEMENTS - NORTH DADE LANDFILL (GROUNDWATER AND MONITORING WELLS)

PROGRAM #: 2000001357

DESCRIPTION: Install groundwater remediation system, monitoring well pumps and other equipment at the North Dade

Landfill to perform Florida Department of Environmental Protection Agency and United States Environmental

Protection Agency sampling

LOCATION: 21500 NW 47 Ave District Located:

Unincorporated Miami-Dade County District(s) Served: Countywide

REVENUE SCHEDULE: Waste Disposal Operating Fund	PRIOR 0	2024-25 0	2025-26 102	2026-27 0	2027-28 0	2028-29 0	2029-30 0	FUTURE 0	TOTAL 102
TOTAL REVENUES:	0	0	102	0	0	0	0	0	102
EXPENDITURE SCHEDULE:	PRIOR	2024-25	2025-26	2026-27	2027-28	2028-29	2029-30	FUTURE	TOTAL
Infrastructure Improvements	0	0	30	0	0	0	0	0	30
Major Machinery and Equipment	0	0	72	0	0	0	0	0	72
TOTAL EXPENDITURES:	0	0	102	0	0	0	0	0	102

ENVIRONMENTAL IMPROVEMENTS - RESOURCES RECOVERY ASH LANDFILL PROGRAM #: 2000001358

DESCRIPTION: Install groundwater monitoring well pumps and other equipment at the Resources Recovery Ash Landfill to

perform Florida Department of Environmental Protection Agency and United States Environmental

Protection Agency sampling

LOCATION: 6990 NW 97 Ave District Located: 12

Doral District(s) Served: Countywide

REVENUE SCHEDULE: Disposal Operating Maintenance	PRIOR 0	2024-25 0	2025-26 72	2026-27 0	2027-28 0	2028-29 0	2029-30 0	FUTURE 0	TOTAL 72
TOTAL REVENUES:	0	0	72	0	0	0	0	0	72
EXPENDITURE SCHEDULE:	PRIOR	2024-25	2025-26	2026-27	2027-28	2028-29	2029-30	FUTURE	TOTAL
Infrastructure Improvements	0	0	72	0	0	0	0	0	72
TOTAL EXPENDITURES:	0	0	72	0	0	0	0	0	72

PROGRAM #:

2000001354

$\label{lem:environmental} \textbf{ENVIRONMENTAL IMPROVEMENTS-SOUTH DADE LANDFILL (GAS COLLECTION AND CONTROL SYSTEM)}$

DESCRIPTION: Design and construct a landfill gas collection system at the South Dade Landfill to control odor and air

emissions issues per Florida Department of Environmental Protection regulations

LOCATION: 24000 SW 97 Ave District Located: 8

Unincorporated Miami-Dade County District(s) Served: Countywide

REVENUE SCHEDULE: Waste Disposal Operating Fund	PRIOR 0	2024-25 0	2025-26 445	2026-27 0	2027-28 100	2028-29 0	2029-30 0	FUTURE 0	TOTAL 545
TOTAL REVENUES:	0	0	445	0	100	0	0	0	545
EXPENDITURE SCHEDULE:	PRIOR	2024-25	2025-26	2026-27	2027-28	2028-29	2029-30	FUTURE	TOTAL
Infrastructure Improvements	0	0	220	0	100	0	0	0	320
Permitting	0	0	5	0	0	0	0	0	5
Planning and Design	0	0	220	0	0	0	0	0	220
TOTAL EXPENDITURES:	0	0	445	0	100	0	0	0	545

ENVIRONMENTAL IMPROVEMENTS - SOUTH DADE LANDFILL (GROUNDWATER) PROGRAM #: 2000001356

DESCRIPTION: Install groundwater monitoring well pumps and other equipment at the South Dade Landfill to perform

Florida Department of Environmental Protection Agency and United States Environmental Protection Agency

sampling

LOCATION: 24000 SW 97 Ave District Located: 8

REVENUE SCHEDULE: Waste Disposal Operating Fund	PRIOR 0	2024-25 0	2025-26 151	2026-27 0	2027-28 0	2028-29 0	2029-30 0	FUTURE 302	TOTAL 453
TOTAL REVENUES:	0	0	151	0	0	0	0	302	453
EXPENDITURE SCHEDULE:	PRIOR	2024-25	2025-26	2026-27	2027-28	2028-29	2029-30	FUTURE	TOTAL
Infrastructure Improvements	0	0	38	0	0	0	0	76	114
Major Machinery and Equipment	0	0	113	0	0	0	0	0	113
Planning and Design	0	0	0	0	0	0	0	226	226
TOTAL EXPENDITURES:	0	0	151	0	0	0	0	302	453

INFRASTRUCTURE IMPROVEMENTS - HICKMAN GARAGE

DESCRIPTION: Perform structural and electrical repairs to certify building occupancy for 40/50 Year Building Recertification

as per Section 8-11 (f) of the Miami-Dade County Code; perform infrastructure improvements to include roof

PROGRAM #: 2000002515

PROGRAM #: 609120

waterproof and construction repairs and various other infrastructure improvements

LOCATION: 270 NW 2 St District Located: 5

Unincorporated Miami-Dade County District(s) Served: Countywide

REVENUE SCHEDULE:	PRIOR	2024-25	2025-26	2026-27	2027-28	2028-29	2029-30	FUTURE	TOTAL
Waste Disposal Operating Fund	1,226	1,650	426	0	0	0	0	0	3,302
TOTAL REVENUES:	1,226	1,650	426	0	0	0	0	0	3,302
EXPENDITURE SCHEDULE:	PRIOR	2024-25	2025-26	2026-27	2027-28	2028-29	2029-30	FUTURE	TOTAL
Infrastructure Improvements	1,000	1,550	426	0	0	0	0	0	2,976
Permitting	3	0	0	0	0	0	0	0	3
Planning and Design	182	0	0	0	0	0	0	0	182
Project Contingency	41	100	0	0	0	0	0	0	141
TOTAL EXPENDITURES:	1,226	1,650	426	0	0	0	0	0	3,302

LAND ACQUISITION - SOUTH DADE LANDFILL

DESCRIPTION: Purchase 175 acres of land west of SW 97 Ave for future expansion, improvements or as a buffer to the South

Dade Landfill

LOCATION: 23707 SW 97 Ave District Located: 8

REVENUE SCHEDULE:	PRIOR	2024-25	2025-26	2026-27	2027-28	2028-29	2029-30	FUTURE	TOTAL
Waste Disposal Operating Fund	8	0	5,000	0	0	0	0	0	5,008
TOTAL REVENUES:	8	0	5,000	0	0	0	0	0	5,008
EXPENDITURE SCHEDULE:	PRIOR	2024-25	2025-26	2026-27	2027-28	2028-29	2029-30	FUTURE	TOTAL
Land Acquisition/Improvements	8	0	5,000	0	0	0	0	0	5,008
TOTAL EXPENDITURES:	8	0	5.000	0	0	0	0	0	5,008

LANDFILL CONSTRUCTION, CLOSURE AND REMEDIATION (FUTURE PROJECTS) PROGRAM #: 2000001390

DESCRIPTION: Design and construct east and west cells at the North Dade Landfill; design and construct closure of North

Dade Landfill east and west cells, Resources Recovery Cell 20, South Dade Landfill Cell 5 and Cell 6 per Florida

Department of Environmental Protection regulations

LOCATION: Various Sites District Located: 1,8,12

Unincorporated Miami-Dade County District(s) Served: Countywide

REVENUE SCHEDULE:	PRIOR	2024-25	2025-26	2026-27	2027-28	2028-29	2029-30	FUTURE	TOTAL
Future Solid Waste Disp.	0	0	0	0	0	0	0	49,525	49,525
Notes/Bonds									
Utility Service Fee	0	0	0	300	6,910	13,375	0	0	20,585
Waste Disposal Operating Fund	0	0	0	710	13,800	11,800	0	0	26,310
TOTAL REVENUES:	0	0	0	1,010	20,710	25,175	0	49,525	96,420
EXPENDITURE SCHEDULE:	PRIOR	2024-25	2025-26	2026-27	2027-28	2028-29	2029-30	FUTURE	TOTAL
Infrastructure Improvements	0	0	0	0	17,600	21,200	0	40,540	79,340
Planning and Design	0	0	0	1,010	1,445	1,695	0	5,065	9,215
Project Contingency	0	0	0	0	1,665	2,280	0	3,920	7,865
TOTAL EXPENDITURES:	0	0	0	1,010	20,710	25,175	0	49,525	96,420

LANDFILL CONSTRUCTION, CLOSURE AND REMEDIATION - MIAMI GARDENS PROGRAM #: 2000000352

DESCRIPTION: Close five-acre Miami Gardens Landfill

LOCATION: NW 37 Ave and NW 183 St District Located: 1

Miami Gardens District(s) Served: 1

REVENUE SCHEDULE:	PRIOR	2024-25	2025-26	2026-27	2027-28	2028-29	2029-30	FUTURE	TOTAL
Utility Service Fee	1,735	1,695	0	0	0	0	0	0	3,430
TOTAL REVENUES:	1,735	1,695	0	0	0	0	0	0	3,430
EXPENDITURE SCHEDULE:	PRIOR	2024-25	2025-26	2026-27	2027-28	2028-29	2029-30	FUTURE	TOTAL
Infrastructure Improvements	1,500	1,500	0	0	0	0	0	0	3,000
Planning and Design	85	45	0	0	0	0	0	0	130
Project Contingency	150	150	0	0	0	0	0	0	300
TOTAL EXPENDITURES:	1,735	1,695	0	0	0	0	0	0	3,430

5010690

3

LANDFILL CONSTRUCTION, CLOSURE AND REMEDIATION - MUNISPORT LANDFILL PROGRAM #:

DESCRIPTION: Close the Munisport Landfill through the Municipal Landfill Closure Grant LOCATION: NE 152 St and Biscayne Blvd District Located:

North Miami District(s) Served: Countywide

REVENUE SCHEDULE: PRIOR 2024-25 2025-26 2026-27 2027-28 2028-29 2029-30 **FUTURE TOTAL** 30,064 0 36,119 Solid Waste System Rev. Bonds 1,085 755 1,500 2,715 0 0 Series 2005 **TOTAL REVENUES:** 30,064 1,085 755 1,500 2,715 0 0 0 36,119 **EXPENDITURE SCHEDULE: PRIOR** 2024-25 2025-26 2026-27 2027-28 2028-29 2029-30 **FUTURE** TOTAL <u>30</u>,064 Infrastructure Improvements 1,085 755 1,500 2,715 36,119 0 0 **TOTAL EXPENDITURES:** 30,064 1,085 755 2,715 0 0 0 36,119 1,500

LANDFILL CONSTRUCTION, CLOSURE AND REMEDIATION - NORTH DADE LANDFILL PROGRAM #: 2000001052 VERTICAL EXPANSION

DESCRIPTION: Conduct engineering evaluation to determine feasibility of extending the disposal capacity at the North Dade

Landfill; evaluation to include slope stability analysis, and impacts of expansion on the landfill liner system

LOCATION: 21500 NW 47 Ave District Located: 1

REVENUE SCHEDULE:	PRIOR	2024-25	2025-26	2026-27	2027-28	2028-29	2029-30	FUTURE	TOTAL
Waste Disposal Operating Fund	0	620	7,675	0	0	0	0	0	8,295
TOTAL REVENUES:	0	620	7,675	0	0	0	0	0	8,295
EXPENDITURE SCHEDULE:	PRIOR	2024-25	2025-26	2026-27	2027-28	2028-29	2029-30	FUTURE	TOTAL
Infrastructure Improvements	0	0	6,000	0	0	0	0	0	6,000
Planning and Design	0	620	1,020	0	0	0	0	0	1,640
Project Contingency	0	0	655	0	0	0	0	0	655
TOTAL EXPENDITURES:	0	620	7,675	0	0	0	0	0	8,295

LANDFILL CONSTRUCTION, CLOSURE AND REMEDIATION - SOUTH DADE LANDFILL (CELL

PROGRAM #: 504370

Design and construct the closure of South Dade Landfill Cell 4 per Florida Department of Environmental

@ X

Protection regulations

DESCRIPTION:

LOCATION: 24000 SW 97 Ave District Located: 8

Unincorporated Miami-Dade County District(s) Served: Countywide

REVENUE SCHEDULE:	PRIOR	2024-25	2025-26	2026-27	2027-28	2028-29	2029-30	FUTURE	TOTAL
Utility Service Fee	235	500	14,963	0	0	0	0	0	15,698
TOTAL REVENUES:	235	500	14,963	0	0	0	0	0	15,698
EXPENDITURE SCHEDULE:	PRIOR	2024-25	2025-26	2026-27	2027-28	2028-29	2029-30	FUTURE	TOTAL
Infrastructure Improvements	0	0	11,475	0	0	0	0	0	11,475
Planning and Design	235	500	2,040	0	0	0	0	0	2,775
Project Contingency	0	0	1,448	0	0	0	0	0	1,448
TOTAL EXPENDITURES:	235	500	14,963	0	0	0	0	0	15,698

LANDFILL CONSTRUCTION, CLOSURE AND REMEDIATION - SOUTH DADE LANDFILL (HORIZONTAL EXPANSION) PROGRAM #: 2000001054

DESCRIPTION: Conduct engineering evaluation to determine feasibility of extending the disposal capacity at the South Dade

Landfill; evaluation to include slope stability analysis and impacts of expansion on the landfill liner system

LOCATION: 24000 SW 97 Ave District Located: 8

REVENUE SCHEDULE: Waste Disposal Operating Fund	PRIOR 0	2024-25 300	2025-26 160	2026-27 0	2027-28 0	2028-29 0	2029-30 0	FUTURE 0	TOTAL 460
TOTAL REVENUES:	0	300	160	0	0	0	0	0	460
EXPENDITURE SCHEDULE:	PRIOR	2024-25	2025-26	2026-27	2027-28	2028-29	2029-30	FUTURE	TOTAL
Planning and Design	0	300	160	0	0	0	0	0	460
TOTAL EXPENDITURES:	0	300	160	0	0	0	0	0	460

LANDFILL CONSTRUCTION, CLOSURE AND REMEDIATION - VIRGINIA KEY LANDFILL

PROGRAM #: 606610

PROGRAM #: 2000003995

6

DESCRIPTION: Close the City of Miami Virginia Key Landfill

LOCATION: Virginia Key District Located:

City of Miami District(s) Served: Countywide

REVENUE SCHEDULE:	PRIOR	2024-25	2025-26	2026-27	2027-28	2028-29	2029-30	FUTURE	TOTAL
Solid Waste System Rev. Bonds	32,984	0	0	0	0	0	0	0	32,984
Series 2005									
Utility Service Fee	0	0	0	0	2,397	0	0	10,619	13,016
TOTAL REVENUES:	32,984	0	0	0	2,397	0	0	10,619	46,000
EXPENDITURE SCHEDULE:	PRIOR	2024-25	2025-26	2026-27	2027-28	2028-29	2029-30	FUTURE	TOTAL
Infrastructure Improvements	5,058	18,000	2,000	0	3,847	0	0	10,619	39,524
Planning and Design	3,125	745	351	0	0	0	0	0	4,221
Project Contingency	75	0	2,180	0	0	0	0	0	2,255
TOTAL EXPENDITURES:	8.258	18.745	4.531	0	3.847	0	0	10.619	46.000

LANDFILL CONSTRUCTION, CLOSURE AND REMEIDATION - RESOURCES RECOVERY ASH FILL

DESCRIPTION: Temporary closure of the Resources Recovery Ashfill - Cell 20

LOCATION: 6990 NW 97 Ave District Located: 12

Doral District(s) Served: Countywide

REVENUE SCHEDULE:	PRIOR	2024-25	2025-26	2026-27	2027-28	2028-29	2029-30	FUTURE	TOTAL
Utility Service Fee	0	1,345	2,420	0	0	0	0	0	3,765
TOTAL REVENUES:	0	1,345	2,420	0	0	0	0	0	3,765
EXPENDITURE SCHEDULE:	PRIOR	2024-25	2025-26	2026-27	2027-28	2028-29	2029-30	FUTURE	TOTAL
Infrastructure Improvements	0	1,000	2,400	0	0	0	0	0	3,400
Planning and Design	0	345	20	0	0	0	0	0	365
TOTAL EXPENDITURES:	0	1,345	2,420	0	0	0	0	0	3,765

MOSQUITO CONTROL AND HABITAT MANAGEMENT - NEW FACILITY

PROGRAM #: 2000001394

PROGRAM #:

2000001050

Management operations; construct administration building, biohazard and chemical waste storage facility, drainage improvements to address ongoing flooding and other environmental remediation; improve

vehicular flow to include resurfacing and striping

LOCATION: 8901 NW 58 St District Located: 12

DESCRIPTION: Construct a new 22,000 sq ft LEED Silver certified facility to house Mosquito Control and Habitat

Unincorporated Miami-Dade County District(s) Served: Countywide

REVENUE SCHEDULE:	PRIOR	2024-25	2025-26	2026-27	2027-28	2028-29	2029-30	FUTURE	TOTAL
CIIP Program Bonds	470	0	0	0	0	0	0	0	470
CIIP Program Financing	0	285	6,815	0	0	0	0	0	7,100
TOTAL REVENUES:	470	285	6,815	0	0	0	0	0	7,570
EXPENDITURE SCHEDULE:	PRIOR	2024-25	2025-26	2026-27	2027-28	2028-29	2029-30	FUTURE	TOTAL
Construction	0	0	5,900	0	0	0	0	0	5,900
Planning and Design	409	200	275	0	0	0	0	0	884
Project Contingency	11	0	640	0	0	0	0	0	651
Technology Hardware/Software	50	85	0	0	0	0	0	0	135
TOTAL EXPENDITURES:	470	285	6,815	0	0	0	0	0	7,570

NEW TRANSFER STATION - NORTHEAST

DESCRIPTION: Purchase land, design and construct a new transfer station that will replace the current 50-year-old

Northeast Transfer Station

LOCATION: To Be Determined District Located: 1

To Be Determined District(s) Served: Countywide

REVENUE SCHEDULE:	PRIOR	2024-25	2025-26	2026-27	2027-28	2028-29	2029-30	FUTURE	TOTAL
Future Solid Waste Disp.	0	0	0	0	0	0	0	39,880	39,880
Notes/Bonds									
Waste Disposal Operating Fund	0	0	2,500	420	830	1,295	0	0	5,045
TOTAL REVENUES:	0	0	2,500	420	830	1,295	0	39,880	44,925
EXPENDITURE SCHEDULE:	PRIOR	2024-25	2025-26	2026-27	2027-28	2028-29	2029-30	FUTURE	TOTAL
Infrastructure Improvements	0	0	0	0	0	0	0	34,000	34,000
Land Acquisition/Improvements	0	0	2,500	0	0	0	0	0	2,500
Planning and Design	0	0	0	420	830	1,295	0	2,400	4,945
Project Contingency	0	0	0	0	0	0	0	3,480	3,480
TOTAL EXPENDITURES:	0	0	2.500	420	830	1.295	0	39.880	44.925



NEW WASTE FACILITY COMPLEX - SOUTH DADE

PROGRAM #: 2000000353

PROGRAM #: 2000004119

1,607,650

12

DESCRIPTION: Purchase land, design and construct a new waste facility complex to include a Transfer Station, Home

Chemical Center and Trash and Recycling Center in South Miami Dade County

LOCATION: To Be Determined District Located: 8,9

To Be Determined District(s) Served: Countywide

REVENUE SCHEDULE: Future Solid Waste Disp. Notes/Bonds	PRIOR 0	2024-25 0	2025-26 0	2026-27 36,500	2027-28 36,500	2028-29 33,450	2029-30 0	FUTURE 0	TOTAL 106,450
Waste Disposal Operating Fund	565	1,015	1,848	0	0	0	0	0	3,428
TOTAL REVENUES:	565	1,015	1,848	36,500	36,500	33,450	0	0	109,878
EXPENDITURE SCHEDULE:	PRIOR	2024-25	2025-26	2026-27	2027-28	2028-29	2029-30	FUTURE	TOTAL
Infrastructure Improvements	0	0	0	30,000	30,000	29,000	0	0	89,000
Planning and Design	565	1,015	1,748	6,500	6,500	3,450	0	0	19,778
Project Contingency	0	0	100	0	0	1,000	0	0	1,100
TOTAL EXPENDITURES:	565	1,015	1,848	36,500	36,500	33,450	0	0	109,878

NEW WASTE TO ENERGY COMPLEX

DESCRIPTION: Design, build, operate, and maintain new Waste to Energy facility LOCATION: To Be Determined District Located:

> To Be Determined District(s) Served: Countywide

REVENUE SCHEDULE: Waste Disposal Operating Fund	PRIOR 6,750	2024-25 17,728	2025-26 6,500	2026-27 5,910	2027-28 5,910	2028-29 4,137	2029-30 4,137	FUTURE 8,269	TOTAL 59,341
TOTAL REVENUES:	6,750	17,728	6,500	5,910	5,910	4,137	4,137	8,269	59,341
EXPENDITURE SCHEDULE:	PRIOR	2024-25	2025-26	2026-27	2027-28	2028-29	2029-30	FUTURE	TOTAL
Planning and Design	6,750	17,728	6,500	5,910	5,910	4,137	4,137	2,359	53,431
Project Contingency	0	0	0	0	0	0	0	5,910	5,910
TOTAL EXPENDITURES:	6,750	17,728	6,500	5,910	5,910	4,137	4,137	8,269	59,341

UNFUNDED CAPITAL PROGRAMS

(dollars in thousands) **ESTIMATED PROGRAM COST** PROGRAM NAME LOCATION **RESOURCES RECOVERY FACILITY - NEW** To Be Determined 1,600,000 TRAINING AND EDUCATION FACILITY - NEW To Be Determined 2,000 TRASH AND RECYCLING CENTER (WEST) - NEW To Be Determined 5,650 UNFUNDED TOTAL

75

